





Kinetic Hood Hinges See pages 31-44



Kinetic & Sport Steering Wheels See page 71-78



64-66 Mustang Exterior Door Handles See page 67



G-Body Hood HingesSee page 44




3rd Gen Camaro Hood Hinges See page 33



64-66 Mustang Fuel PanelSee page 68

65-66 Mustang Billet Tail light BezelsSee page 68









S-Drive Pulley Finishes See pages 7-22



CERAKOTE

Cerakote finishNow you can have your Eddie Motorsports part in a Cerakote





HALO





Halo Seats See page 28-29



Dealer Requirements

Our policy is to consider a discount to any valid automotive aftermarket company including jobbers, repair shops, engine builders, and car builders. In an effort to support our dealers and protect the integrity of our distribution channels, we require that you provide us with verifiable proof that your company is actively and gainfully involved in the automotive aftermarket as part of your everyday business operation. Please supply ALL of the following information, via fax, mail or email, to avoid any complication in the approval process. Only companies with a published physical address will be considered for dealer status.

A completed, signed and dated Eddie Motorsports dealer application

(download at http://www.eddiemotorsports.com/dealer)

A copy of your company letterhead and business card

A copy of your current sales tax certificate (where applicable) or business license.

A completed and signed resale card (California only)

*We reserve the right to request further information before establishing a wholesale account

Payment Terms

Payment may be made by the following: Visa, Mastercard, Discover, American Express, or PayPal.

Refused Shipments

Shipments returned to Eddie Motorsports marked refused or not received in three attempts will cause the customer's buying status to be placed on hold until all shipping charges have been paid.

Shortages / Damages

Shortage or damage claims must be reported to Eddie Motorsports within 48 hours of receipt of shipments for any adjustments to be considered or reports to shipping companies to be made. Packaging materials must be kept, and photographs supplied so that we can contact the shipping company on your behalf.

Drop Shipments

Drop shipments for wholesale customers will be performed as needed. A \$15 drop fee will be charged.

Returns

All returns must be accompanied by a pre-authorized Return Number from Eddie Motorsports and must be returned to us with freight pre-paid. Returned parts may be subject to a 15% restocking charge. Freight is non-refundable. No returns will be accepted after 60 days from date of purchase.

No refunds or exchanges will be given for electrical parts or custom parts such as cut hose, custom colors, etc.

Freight

All orders will be shipped by standard ground Fed Ex or USPS Priority unless otherwise specified by the customer. All orders will be shipped F.O.B. Rancho Cucamonga, CA.

Prices

All prices are subject to change without written or verbal notice. If a product has a significant change in price we will do our best to notify our customers. Visit our website, **www.eddiemotorsports.com** for up to date prices.

Warranty

All products manufactured by Eddie Motorsports carry a one year limited warranty against defects in material and workmanship. Eddie Motorsports will repair or replace defective products as we deem necessary. Due to the wide variety of products we distribute, warranties may vary by manufacturer. Call for details on other manufacturer's warranties.

California Residents - Prop 65

Prop 65 requires businesses that manufacture and/or sell products in the State of California to inform consumers which items contain chemicals known to cause cancer and/or reproductive harm.

TABLE OF CONTE

EDDIE MOTORSPORTS

	Actuators & Accessories	27	
	Adjusting Rods		
	Air Cleaner Nuts		
	Air Cleaners		
	Air Conditioning Compressor		
	Manifold	29	
	Air Conditioning Compressor		
	Air Conditioning Kits-LT1		
	Air Vents		
	Aluminum Washers		
	Battery Boxes, 55-57 Chevy		
	Battery Boxes, Universal		
	Battery Disconnect Switch		
	Battery Disconnect Switch Panel.		
	Battery Frame Mount		
	Battery Jumper Box		
	Billet Washers		
	Carburetor Linkage Brackets		
	Clutch Reservoir		
	Coil Covers		
	Coil Relocation Kits		
	Courtesy Lights		
	Cowl Vents, 2nd Gen Camaro		
	Cowl Vents, Chevelle		
	Cowl Vents, Mustang	59	
	Crossfire Intake Manifold		
	Cup Holders		
	Damper, LS Chevy		
	Door Handles, Exterior	63-67	
	Door Handles, Interior		
	Door Jamb Vents		
	Door Lock Knobs	84	
	Door Pulls		
	Door Sill Plates, C10		
	Door Sill Plates, Camaro	51	
	Door Sill Plates, Chevelle	51	
	Door Sill Plates, GTO	51	
•	Door Sill Plates, Mustang	68	
	Door Sill Plates, Tri-Five Chevy	48	
	Door Striker Bolts	50	
	Drink Holders		
	Fender Braces, Camaro, Nova		
	Filler Neck Cover, Chevy Truck		
	Fire Extinguishers & Brackets		

•	Fittings	26
	Fuel Fill Bezels	85
	Fuel Fills	85
	Fuel Filters	93
	Fuel Panel, Mustang	68
	Fuel Tank Vents	93
C	Gas Caps, Camaro	51
	Gas Fill Bezels	
	Gas Fills	
•	Gas Struts	45
	Gas Tank Vents	
	Garage Wall Art	
d	Gauge Panels, Mustang	69
	Gauges	
	Glove Box Insert, Nova	
Ġ	Grilles, 1st Gen Camaro	55
	Grilles, 2nd Gen Camaro	
	Halo Seats	
	Hats	
	Headlight Covers, Camaro	
d	Heat Shrink Clamps	26
	Hood Adjusters	
	Hood Brace Supports	
	Hood Braces	
	Hood Hinge Gas Struts	
	Hood Hinges	
d	Hood Latch and Support, Tri-Five	49
	Hood Latches	
d	Hood Stops	
•	Hood Vents, Camaro	50
	Hose Clamps	26
	Interior Lights	
	LED Cup Holders	
	LED Lights1	
	License Plate Frames	
d	LS Coil Covers	94-95
	LS Coil Relocation Kits	
	Marker light bezels, Camaro	
	Marker light bezels, Chevy Truck	62
	Marker light bezels, El Camino	
	Marker light bezels, Mustang	
	Marker light bezels, Nova	
d	Mirror Adapter Plates,	
ĺ	Chevy Truck	62

Mustang Billet parts	67-69
Oil Fill Bung & Cap	99
Pedal Covers	79
Power Steering Hardline	23
Power Steering Kits-LT1	22
Power Steering Line Kits	
Power Steering Pumps	
Power Steering Reservoirs	
Pulley Kits	
Radiator Overflow Tank	26
Radio Panels, Nova	
Relay Box	
Serpentine Pulley Kits	
Shifter Boots & Bezels	
Shifter Knobs	
Shifters	
Speaker Grills	89
Specialty Hinges	
Steering Wheel Adapters/Hubs	
Steering Wheels	
Stereo Enclosures	
Switch Knobs	84
Taillights and Bezels, Camaro	
Taillights and Bezels, Chevy Truck	
Taillights and Bezels, Mustang	
Taillights and Bezels, Nova	53
Thermostat Housings	21
Truck Interior/Dash & Door Panels	
Trunk Hinge Gas Struts	
Trunk Hinges	
T-Shirts	
Valance Air Vents	
Valve Cover Breathers	
Valve Cover Hold Downs	
Valve Covers	
V-Belt Pulley Kits	
Washers, Billet Aluminum	
Water Outlets	
Window Cranks	

Enhance your buying experience by visiting www.eddiemotorsports.com Featuring simple and secure online ordering

- ▶ View the newest Eddie Motorsport products
- Access expanded product information and technical support including product diagrams, instructions and dimensions.
- ▶ Complete online dealer support with secure purchasing capabilities and pricing that is always current. Call us today to find out how to get your dealer access code.
- Stay connected with us through our newsletter, social media pages, posts or uploads on Facebook, Tiktok, Instagram and /or YouTube.



Online Payment Options





















/eddiemotorsports



S-Drive S-Drive Prive Systems



Serpentine Pulley Drive Systems

EXCEPTIONAL QUALITY AT AFFORDABLE PRICES

One part number gives you everything you need to accessorize your engine with brilliant, high-strength American made billet aluminum brackets and new, name brand components. Available in v-belt, six and eight rib serpentine belt configurations.

Complete kits include:

- •All new aluminum water pump
- •Powermaster 170 amp Alternator
- •GM Type II power steering pump
- Sanden Style AC compressor
- •All necessary CNC machined billet aluminum brackets and pulleys
- •Made in the USA
- •Stainless steel fasteners
- •Gates belts and spring loaded tensioner
- •SFI Approved balancer (LS models only)

TAEddie Motorsports Serpentine pulley systems are the finest, most compact, and complete engine accessory kits on the market. Change the appearance & performance of your engine with a single 6 or 8 rib serpentine belt to drive all your accessories. Our drive system brackets and pulleys are CNC machined at our facility in Southern California from the highest quality 6061 T6 aluminum. Serpentine pulley systems include all the necessary stainlesssteel fasteners and quality name-brand components. All S-Drive Serpentine kits include a Powermaster 170 amp alternator, Gates tensioner and 6 or 8 rib serpentine belt, Sanden style A/C compressor, and GM type Il power steering pump. Our LS kits come complete with an SFI approved balancer. All kits are available in seven standard finishes and a variety of custom finishes.

Drive [™]Eddie Motorsports S-Drive Plus 8 rib pulley systems have all the same features and benefits as our standard 6 rib belt systems with an additional 33% of surface and benefits as our standard of the bent systems when area to minimize slippage when pushing your engine to the limits. Our S-Drive area to minimize slippage when pushing your engine to the limits. Our S-Drive Plus kits will increase performance, improve durability, and reduce vibration and noise in high RPM applications.



Our V Drive V-belt Pulley Systems offer the same complete, compact design and simple installation as our popular Serpentine Drive systems but at a more affordable price. One part number gives you everything you need to accessorize your engine with American made billet aluminum brackets and pulleys, and new, name-brand

components. These kits are equipped to work with electric or mechanical fans.



How to choose a serpentine pulley kit.

We believe Eddie Motorsports S-Drive Serpentine Pulley kits are the best, most complete kits available on the market today. We've put together a video to illustrate the finer points of our systems and to help you make a more informed buying decision. Visit our YouTube channel www.youtube.com/eddiemotorsports to see how to choose the correct serpentine system for your application.

Eddie Motorsports Offers the Widest Selection of Serpentine Belt Pulley Kit Finishes and Options



Eddie Motorsports S-Drive Pulley Kits are the most compact and complete systems on the market. Billet aluminum brackets, pulleys, and spacers made in the USA ensure perfect fitment and alignment in ever kit.





Attached Plastic Tank



Attached Aluminum Tank



▲ Pump for Remote Tank

Eddie Motorsports S-Drive kits are available with three different power steering pump options



For any serpentine system to function efficiently it should incorporate a spring-loaded belt tensioner. All Eddie Motorsports S-Drive kits include a Gates spring-loaded belt tensioner to increase performance, improve durability, and reduce noise. Check out our YouTube page www.youtube.com/eddiemotorsports watch a video of a belt tensioner working to keep the belt tensioned correctly.

Small Block Chevy Serpentine Pulley Drive Systems





Available Finishes:

*Specify color when ordering: P=Bright Polished M=Raw Machined BA=Gloss Black Anodized **BK**=Gloss Black **CA**=Clear Anodized **CL**=Protective Clear Coat MB=Matte Black R=Bright Red B=Bright Blue **W**=Gloss White **CK**=Cerakote

S-Drive[™]

Small Block Chevy -Six Rib 💩

Complete System with A/C, 170 amp Alternator, Aluminum Water pump,

and Power Steering * (See page 6-7 for more details.)

MS107-55 with attached plastic P/S reservoir

MS107-55B with attached billet aluminum P/S reservoir

MS107-55R with P/S pump for remote reservoir

MS107-56 without P/S pump

*Specify finish (machined, polished, color) and steering type (GM steering box, traditional, Mustang II, or center take-off rack&pinion) when ordering

System without Air Conditioning, includes 170 amp Alternator,

Aluminum Water pump, and Power Steering *

with attached plastic P/S reservoir MS107-57

MS107-57B with attached billet aluminum P/S reservoir MS107-57R with P/S pump for remote reservoir

MS117-40 Water Pump Pulley for Mechanical Fan

Small Block Chevy Raven Series - Six Rib 🗥

Complete System with All Black components; A/C, 170 amp Alternator, Aluminum Water pump, and Power Steering* (See page 6-7 for more details.)

with attached plastic P/S reservoir MS118-55 MS118-55B with attached billet aluminum P/S reservoir

MS118-55R with P/S pump for remote reservoir

without P/S pump MS118-56

System without Air Conditioning, includes 170 amp Alternator, Aluminum Water pump, and Power Steering

MS118-57 with attached plastic P/S reservoir MS118-57B with attached billet aluminum P/S reserve

MS118-57R with P/S pump

MS117-40 Water Pump Pulley for Mechanical Fan

*Specify finish (Gloss or Matte Black) and steering type (GM steering box, traditional, Mustang II, or center take-off rack&pinion) when ordering



▶ 33% greater contact patch ▶ Improved **Drive** belt traction limits slippage > Handles increased torque loads of 33%

Small Block Chevy - Eight Rib 💩

Complete System with A/C, 170 amp Alternator, Aluminum Water

pump, and Power Steering * (See page 6-7 for more details.) MS107-10 with attached plastic P/S reservoir

MS107-10B with attached billet aluminum P/S reservoir

MS107-10R with P/S pump for remote reservoir

MS107-11 without P/S pump

*Specify finish (machined, polished, color) and steering type (GM steering box, traditional, Mustang II, or center take-off rack&pinion) when ordering

System without Air Conditioning, includes 170 amp Alternator.

Aluminum Water pump, and Power Steering *

MS107-12 with attached plastic P/S reservoir

MS107-12B with attached billet aluminum P/S reservoir MS107-12R with P/S pump for remote reservoir

Small Block Chevy Raven Series - Eight Rib 🗥

Complete System with All Black components; A/C, 170 amp Alternator,

Aluminum Water pump, and Power Steering* (See page 6-7 for more details.)

MS118-10 with attached plastic P/S reservoir

MS118-10B with attached billet aluminum P/S reservoir

MS118-10R with P/S pump for remote reservoir

without P/S pump MS118-11

System without Air Conditioning, includes 170 amp Alternator, Aluminum Water pump, and Power Steering *

MS118-12 with attached plastic P/S reservoir MS118-12B

with attached billet aluminum P/S reservoir MS118-12R with P/S pump for remote reservoir

*Specify finish (Gloss or Matte Black) and steering type (GM steering box, traditional, Mustang II, or center take-off rack&pinion) when ordering



S-Drive™

Big Block Chevy -Six Rib 🗥

Complete System with A/C, 170 amp Alternator, Aluminum Water pump, and Power Steering * (See page 6-7 for more details.)

with attached plastic P/S reservoir MS107-50 MS107-50B with attached billet aluminum P/S reservoir MS107-50R with P/S pump for remote reservoir

without P/S pump MS107-51

*Specify finish (machined, polished, color) and steering type (GM steering box, traditional, Mustang II, or center take-off rack&pinion) when ordering

System without Air Conditioning, includes 170 amp Alternator, Aluminum Water pump, and Power Steering *

MS107-52 with attached plastic P/S reservoir MS107-52B with attached billet aluminum P/S reservoir MS107-52R with P/S pump for remote reservoir

Water Pump Pulley for Mechanical Fan MS117-40

Big Block Chevy Raven Series - Six Rib

Complete System with All Black components; A/C, 170 amp Alternator Aluminum Water pump, and Power Steering* (See page 6-7 for more details.)

with attached plastic P/S reservoir MS118-50 with attached billet aluminum P/S reservoir MS118-50B MS118-50R with P/S pump for remote reservoir

MS118-51 without P/S pump

System without Air Conditioning, includes 170 amp Alternator, Aluminum Water pump, and Power Steering

MS118-52 with attached plastic P/S reservoir MS118-52B with attached billet aluminum P/S reservoir MS118-52R with P/S pump for remote reservoir MS117-40 Water Pump Pulley for Mechanical Fan

*Specify finish (Gloss or Matte Black) and steering type (GM steering box, traditional, Mustang II, or center take-off rack&pinion) when ordering



▶ 33% greater contact patch ▶ Improved S-Drive belt traction limits slippage Handles increased torque loads of 33%

Big Block Chevy - Eight Rib 🗥

Complete System with A/C, 170 amp Alternator, Aluminum Water pump, and Power Steering * (See page 6-7 for more details.)

MS107-13 with attached plastic P/S reservoir MS107-13B with attached billet aluminum P/S reservoir

MS107-13R with P/S pump for remote reservoir

MS107-14 without P/S pump

*Specify finish (machined, polished, color) and steering type (GM steering box, traditional, Mustang II, or center take-off rack&pinion) when ordering

System without Air Conditioning, includes 170 amp Alternator,

Aluminum Water pump, and Power Steering *

with attached plastic P/S reservoir MS107-15

MS107-15B with attached billet aluminum P/S reservoir

MS107-15R with P/S pump for remote reservoir

Big Block Chevy Raven Series - Eight Rib 🗥

Complete System with All Black components; A/C, 170 amp Alternator, Aluminum Water pump, and Power Steering* (See page 6-7 for more details.)

with attached plastic P/S reservoir MS118-13

MS118-13B with attached billet aluminum P/S reservoir

MS118-13R with P/S pump for remote reservoir

without P/S pump MS118-14

System without Air Conditioning, includes 170 amp Alternator, Aluminum Water pump, and Power Steering *

MS118-15 with attached plastic P/S reservoir MS118-15B with attached billet aluminum P/S reservoir

MS118-15R with P/S pump for remote reservoir

*Specify finish (Gloss or Matte Black) and steering type (GM steering box, traditional, Mustang II, or center take-off rack&pinion) when ordering

Big Block Chevy Serpentine Pulley Drive Systems







LS Chevy Serpentine Pulley Drive Systems

LS Chevy Pulley Kits come with everything you need to accessorize the front of your engine including a SFI approved balancer.





Available Finishes:

*Specify color when ordering: P=Bright Polished M=Raw Machined BA=Gloss Black Anodized **BK**=Gloss Black **CA**=Clear Anodized **CL**=Protective Clear Coat MB=Matte Black R=Bright Red B=Bright Blue **W**=Gloss White **CK**=Cerakote **HL**=Highlight

S-Drive™

LS Chevy -Six Rib A

Complete System with A/C, 170 amp Alternator, Aluminum Water pump, and Power Steering * (See page 6-7 for more details.)

MS117-90 with attached plastic P/S reservoir MS117-90B with attached billet aluminum P/S reservoir MS117-90R with P/S pump for remote reservoir

MS107-91 without P/S pump

*Specify finish (machined, polished, color) and steering type (GM steering box, traditional, Mustang II, or center take-off rack&pinion) when ordering

System without Air Conditioning, includes 170 amp Alternator,

Aluminum Water pump, and Power Steering *

MS117-92 with attached plastic P/S reservoir MS117-92B with attached billet aluminum P/S reservoir MS117-92R with P/S pump for remote reservoir

LS Chevy Raven Series - Six Rib 🗥

Complete System with All Black components; A/C, 170 amp Alternator, Aluminum Water pump, and Power Steering* (See page 6-7 for more details.)

with P/S pump for remote reservoir

MS118-90 with attached plastic P/S reservoir MS118-90B with attached billet aluminum P/S reservoir

MS118-91 without P/S pump

MS118-90R

System without Air Conditioning, includes 170 amp Alternator, Aluminum Water pump, and Power Steering

MS118-92 with attached plastic P/S reservoir MS118-92B with attached billet aluminum P/S reservoir MS118-92R with P/S pump for remote reservoir

*Specify finish (Gloss or Matte Black) and steering type (GM steering box, traditional, Mustang II, or center take-off rack&pinion) when ordering



▶ 33% greater contact patch ▶ Improved belt traction limits slippage Handles increased torque loads of 33%

LS Chevy -Eight Rib 🗥

Complete System with A/C, 170 amp Alternator, Aluminum Water pump, and Power Steering * (See page 6-7 for more details.)

MS117-86 with attached plastic P/S reservoir MS117-86B with attached billet aluminum P/S reservoir

MS117-86R with P/S pump for remote reservoir

MS117-87 without P/S pump

*Specify finish (machined, polished, color) and steering type (GM steering box, traditional, Mustang II, or center take-off rack&pinion) when ordering

System without Air Conditioning, includes 170 amp Alternator,

Aluminum Water pump, and Power Steering *

MS117-88 with attached plastic P/S reservoir MS117-88B with attached billet aluminum P/S reservoir MS117-88R with P/S pump for remote reservoir

LS Chevy Raven Series - Eight Rib 🗥

Complete System with All Black components; A/C, 170 amp Alternator, Aluminum Water pump, and Power Steering* (See page 6-7 for more details.)

MS118-86 with attached plastic P/S reservoir

MS118-86B with attached billet aluminum P/S reservoir MS118-86R with P/S pump for remote reservoir

MS118-87 without P/S pump

System without Air Conditioning, includes 170 amp Alternator, Aluminum Water pump, and Power Steering MS118-88

with attached plastic P/S reservoir MS118-88B with attached billet aluminum P/S reservoir MS118-88R with P/S pump for remote reservoir

*Specify finish (Gloss or Matte Black) and steering type (GM steering box, traditional, Mustang II, or center take-off rack&pinion) when ordering

Standard LS systems WILL NOT work on engines with Variable Valve Timing (VVT) or superchargers. See page 12 for VVT specific S-Drive kits! For LS7 with dry sump, contact us for instructions.



S-Drive

LS Chevy Elite-Six Rib 💩

Complete System with A/C, 170 amp Alternator, Aluminum Water pump, and Power Steering * (See page 6-7 for more details.)

MS107-60 with attached plastic P/S reservoir

with attached billet aluminum P/S reservoir MS107-60B MS107-60R with P/S pump for remote reservoir

MS107-61 without P/S pump

*Specify finish (machined, polished, color) and steering type (GM steering box, traditional, Mustang II, or center take-off rack&pinion) when ordering

System without Air Conditioning, includes 170 amp Alternator,

Aluminum Water pump, and Power Steering *

MS107-62 with attached plastic P/S reservoir MS107-62B with attached billet aluminum P/S reservoir MS107-62R with P/S pump for remote reservoir

LS Chevy Elite Raven Series - Six Rib 🗥

Complete System with All Black components; A/C, 170 amp Alternator, Aluminum Water pump, and Power Steering* (See page 6-7 for more details.)

MS118-60 with attached plastic P/S reservoir

with attached billet aluminum P/S reservo MS118-60B MS118-60R with P/S pump for remote reservoir

MS118-61 without P/S pump

System without Air Conditioning, includes 170 amp Alternator, Aluminum Water pump, and Power Steering * with attached plastic P/S reservoir MS118-62 MS118-62B with attached billet aluminum P/S reservoir MS118-62R with P/S pump for remote reservoi

*Specify finish (Gloss or Matte Black) and steering type (GM steering box, traditional Mustang II, or center take-off rack&pinion) when ordering



MS107-16R

▶ 33% greater contact patch ▶ Improved • Drive belt traction limits slippage • Handles increased torque loads of 33%

LS Chevy Elite - Eight Rib 🗥

Complete System with A/C, 170 amp Alternator, Aluminum Water pump, and Power Steering * (See page 6-7 for more details.)

with P/S pump for remote reservoir

MS107-16 with attached plastic P/S reservoir MS107-16B with attached billet aluminum P/S reservoir

MS107-17 without P/S pump

*Specify finish (machined, polished, color) and steering type (GM steering box, traditional, Mustang II, or center take-off rack&pinion) when ordering

System without Air Conditioning, includes 170 amp Alternator,

Aluminum Water pump, and Power Steering *

with attached plastic P/S reservoir MS107-18 MS107-18B with attached billet aluminum P/S reservoir MS107-18R with P/S pump for remote reservoir

LS Chevy Elite Raven Series - Eight Rib 💩

Complete System with All Black components; A/C, 170 amp Alternator, Aluminum Water pump, and Power Steering* (See page 6-7 for more details.)

MS118-16 with attached plastic P/S reservoir

MS118-16B with attached billet aluminum P/S reservoir MS118-16R with P/S pump for remote reservoir

without P/S pump MS118-17

System without Air Conditioning, includes 170 amp Alternator, Aluminum Water pump, and Power Steering


MS118-18 with attached plastic P/S reservoir MS118-18B with attached billet aluminum P/S reservoir

MS118-18R with P/S pump for remote reservoir


*Specify finish (Gloss or Matte Black) and steering type (GM steering box, traditional, Mustang II, or center take-off rack&pinion) when ordering

LS Chevy Elite Serpentine Pulley Drive Systems

LS Chevy Elite Pulley Kits come with everything you need to accessorize the front of your engine including an ATI performance SFI approved balancer.







Standard LS systems WILL NOT work on engines with Variable Valve Timing (VVT) or superchargers. See page 12 for VVT specific S-Drive kits! For LS7 with dry sump, contact us for instructions.

LS Chevy VVT Serpentine Pulley Drive Systems

LS Chevy Pulley Kits come with everything you need to accessorize the front of your engine including a SFI approved balancer.





Available Finishes:

*Specify color when ordering: **P**=Bright Polished M=Raw Machined BA=Gloss Black Anodized **BK**=Gloss Black **CA**=Clear Anodized **CL**=Protective Clear Coat MB=Matte Black R=Bright Red B=Bright Blue W=Gloss White CK=Cerakote HL=Highlight

ORDER ONLINE 24/7 WWW.EDDIEMOTORSPORTS.COM

S-Drive[™]

LS Chevy -Six Rib 🗥

Complete System with A/C, 170 amp Alternator, Aluminum Water pump,

and Power Steering * (See page 6-7 for more details.) MS117-80 with attached plastic P/S reservoir

MS117-80B with attached billet aluminum P/S reservoir

MS117-80R with P/S pump for remote reservoir

MS107-81 without P/S pump

*Specify finish (machined, polished, color) and steering type (GM steering box, traditional, Mustang II, or center take-off rack&pinion) when ordering

System without Air Conditioning, includes 170 amp Alternator,

Aluminum Water pump, and Power Steering *

MS117-82 with attached plastic P/S reservoir MS117-82B with attached billet aluminum P/S reservoir

MS117-82R with P/S pump for remote reservoir

LS Chevy Raven Series - Six Rib 🗥

Complete System with All Black components; A/C, 170 amp Alternator, Aluminum Water pump, and Power Steering* (See page 6-7 for more details.)

MS118-80 with attached plastic P/S reservoir

MS118-80B with attached billet aluminum P/S reservoi MS118-80R

with P/S pump for remote reservoir

MS118-81 without P/S pump

System without Air Conditioning, includes 170 amp Alternator, Aluminum Water pump, and Power Steering * MS118-82 with attached plastic P/S reservoir MS118-82B with attached billet aluminum P/S reservoir MS118-82R with P/S pump for remote reservoir

*Specify finish (Gloss or Matte Black) and steering type (GM steering box, traditional, Mustang II, or center take-off rack&pinion) when ordering



▶ 33% greater contact patch ▶ Improved belt traction limits slippage Handles increased torque loads of 33%

LS Chevy -Eight Rib 🗥

Complete System with A/C, 170 amp Alternator, Aluminum Water pump, and Power Steering * (See page 6-7 for more details.)

MS117-83 with attached plastic P/S reservoir MS117-83B with attached billet aluminum P/S reservoir

MS117-83R with P/S pump for remote reservoir

MS117-84 without P/S pump

*Specify finish (machined, polished, color) and steering type (GM steering box, traditional, Mustang II, or center take-off rack&pinion) when ordering

System without Air Conditioning, includes 170 amp Alternator, Aluminum Water pump, and Power Steering *

MS117-85 with attached plastic P/S reservoir MS117-85B with attached billet aluminum P/S reservoir

MS117-85R with P/S pump for remote reservoir

LS Chevy Raven Series - Eight Rib 🗥

Complete System with All Black components; A/C, 170 amp Alternator, Aluminum Water pump, and Power Steering* (See page 6-7 for more details.)

MS118-83 with attached plastic P/S reservoir MS118-83B with attached billet aluminum P/S reservoir

MS118-83R with P/S pump for remote reservoir


MS118-84 without P/S pump

System without Air Conditioning, includes 170 amp Alternator, Aluminum Water pump, and Power Steering * MS118-85 with attached plastic P/S reservoir

MS118-85B with attached billet aluminum P/S reservoir with P/S pump for remote reservoir

*Specify finish (Gloss or Matte Black) and steering type (GM steering box, traditional, Mustang II, or center take-off rack&pinion) when ordering

LS systems WILL NOT work on engines with superchargers. For LS7 applications with dry sump, contact us for instructions.





Eight Rib Serpentine Pulley Drive System LS Chevy with Magnuson Supercharger

Our high efficiency, high horesepower eight rib serpentine pulley system for LS Chevys using Magnuson's Universal Hot Rod Blower Kit (Our kit is designed to fit the: Magnuson TVS2300 with a 2010-2015 Camaro belt line). The pulley kits comes with everything you need to accessorize the front of your engine including a ATI performance SFI approved balancer.



LS Chevy with Magnuson Supercharger 🗥

Complete System with A/C, 170 amp Alternator, Aluminum Water pump, and Power Steering * (See page 6-7 for more details.)

with attached plastic P/S reservoir MS107-27 with attached billet aluminum P/S reservoir MS107-27B MS107-27R with P/S pump for a remote reservoir

*Specify finish (machined, polished, color) and steering type (GM steering box, traditional, Mustang II, or center take-off rack&pinion) when ordering

System without Power Steering, includes A/C, 170 amp Alternator, and Aluminum Water pump *

MS107-28M Machined MS107-28P Polished MS107-28XX Specify Color

MS107-29R No A/C w/P/S pump for a remote reservoir

LS Chevy with Magnuson Supercharger Raven Series A

Complete System with All Black components; A/C, 170 amp Alternator, Aluminum Water pump, and Power Steering* (See page 6-7 for more details.)

MS118-27 with attached plastic P/S reservoir MS118-27B with attached billet aluminum P/S reservoir MS118-27R with P/S pump for a remote reservoir

System without Power Steering, includes A/C, 170 amp

Alternator, and Aluminum Water pump * MS118-28BA Black Anodized MS118-28BK Gloss Black MS118-28MB Matte Black

MS118-29R No A/C w/P/S pump for a remote reservoir

*Specify finish (Gloss or Matte Black) and steering type (GM steering box, traditional, Mustang II, or center take-off rack&pinion) when ordering









LS systems WILL NOT work on engines with Variable Valve Timing (VVT) or superchargers. See pages 12 for VVT specific S-Drive kits! For LS7 with dry sump, contact us for instructions.

Serpentine Pulley Drive Systems LS Chevy Pro Touring



Eddie Motorsports Pro Touring S-Drive 8 rib pulley kits have all the same features and benefits of our standard kit with an oversize power steering pulley and secondary idler pulley for increased wrap and improved performance in high RPM Autocross style driving. Pro Touring LS Kits come complete with all necessary precision CNC machined billet aluminum brackets & pulleys, which are made in the USA, as well as high quality, name brand components; PRW aluminum water pump, Sanden-style compact A/C compressor, GM type II power steering pump for a remote reservoir (resevoir sold separately), Powermaster 170A alternator, SFI approved ATI performance balancer. Available in seven custom finishes. Kits with polished and clear finishes include polished components, kits with colored finishes include natural cast finish components. Raven series pulley kits come with all black components.



LS Chevy Pro Touring A

Complete System with A/C, 170 amp Alternator, Aluminum Water pump, and Power Steering pump for a remote resevoir.

with P/S pump for remote reservoir MS117-95

LS Chevy Pro Touring Raven Series 🗥

Complete System with All Black components; A/C, 170 amp Alternator, Aluminum Water pump, and Power Steering pump for a remote resev

MS118-94 with P/S pump for remote reservoir



Available Finishes:

*Specify color when ordering: **P**=Bright Polished M=Raw Machined BA=Gloss Black Anodized **BK**=Gloss Black **CA**=Clear Anodized **CL**=Protective Clear Coat MB=Matte Black R=Bright Red B=Bright Blue **W**=Gloss White **CK**=Cerakote **HL**=Highlight

ORDER ONLINE 24/7 WWW.EDDIEMOTORSPORTS.COM



LS systems WILL NOT work on engines with superchargers. For LS7 applications with dry sump, contact us for instructions.



Serpentine Pulley Drive Systems LSA/LS9 Chevy

Eddie Motorsports' S-Drive 8 rib serpentine pulley kits include everything to accessorize your LSA or LS9. Designed with a single serpentine belt our LSA Chevy Kits come complete with all necessary precision CNC machined billet aluminum brackets & pulleys, which are made in the USA, as well as high quality, name-brand components; PRW aluminum water pump, Sanden-style compact AC compressor, GM type Il power steering pump with attached plastic reservoir, Powermaster 170A alternator, SFI approved ATI Racing balancer. Available in seven custom finishes. Kits with polished and clear finishes include polished components, kits with colored finishes include natural cast finish components. Raven series pulley kits come with all black components. Specify steering type in the order notes when placing your order (power steering gearbox or rack and pinion).





LS Chevy LSA/LS9 A

Complete System with A/C, 170 amp Alternator, Aluminum Water pump, and Power Steering * (See page 6-7 for more details.) with attached plastic P/S reservoir

*Specify finish (machined, polished, color) and steering type (GM steering box, traditional, Mustang II, or center take-off rack&pinion) when ordering

LS Chevy LSA Raven Series A

Complete System with All Black components; A/C, 170 amp Alternator, Aluminum Water pump, and Power Steering* (See page 6-7 for more details.) MS118-96 with attached plastic P/S reservoir

*Specify finish (Gloss or Matte Black) and steering type (GM steering box, traditional, Mustang II, or center take-off rack&pinion) when ordering



PHONE ORDERS: 1-888-813-1293

LS systems WILL NOT work on engines with Variable Valve Timing (VVT) or superchargers. See page 12 for VVT specific S-Drive kits! For LS7 with dry sump, contact us for instructions.

Available Finishes:

*Specify color when ordering: P=Bright Polished M=Raw Machined BA=Gloss Black Anodized **BK**=Gloss Black **CA**=Clear Anodized **CL**=Protective Clear Coat **MB**=Matte Black **R**=Bright Red **B**=Bright Blue **W**=Gloss White **CK**=Cerakote **HL**=Highlight

Serpentine Pulley Drive Systems Big Block Mopar



Our Mopar kits come with everything necessary to accessorize the front of your engine including an aluminum water pump housing and a Mopar OEM look, 165A amp, one wire alternator with internal cooling fan. Our Mopar S-Drives are the cleanest looking systems on the market as we utilize a single spring loaded tensioner to keep the serpentine belt properly tensioned at all times; no need for multiple idler pulleys to clutter up the assembly. The Mopar S-Drive must be used in conjunction with a thin crank vibration damper with dimensions of Mopar Performance number P3830183 or equivalent (distance from the face of the timing cover mounting surface on the block to the pulley mount surface on the face of the damper measures 2.144". Spacers are available to accommodate shorter dampers).



Big Block Mopar 383-426 Hemi-440 S-Drive Serpentine Systems (A)

Complete System with A/C, 165A amp Alternator, Aluminum Water pump, and Power Steering * (See page 6-7 for more details.)

MS107-67 with attached plastic P/S reservoir with attached billet aluminum P/S reservoir with P/S pump for remote reservoir without P/S pump

*Specify finish (machined, polished, color) and steering type (GM steering box, traditional, Mustang II, or center take-off rack&pinion) when ordering

System without Air Conditioning, includes 165A amp Alternator, Aluminum Water pump, and Power Steering *

MS107-69 with attached plastic P/S reservoir
MS107-69B with attached billet aluminum P/S reservoir
MS107-69R with P/S pump for remote reservoir
MS117-52 Water Pump Pulley for Mechanical Fan

Big Block Mopar 383-426 Hemi-440 S-Drive Serpentine Systems Raven Series (A)

Complete System with All Black components; A/C, 165A amp Alternator, Aluminum Water pump, and Power Steering* (See page 6-7 for more details.)
MS118-67 with attached plastic P/S reservoir

MS118-67B with attached billet aluminum P/S reservoir
MS118-67R with P/S pump for remote reservoir
MS118-68 without P/S pump

MS118-68 without P/S pump
System without Air Conditioning, includes 165A amp

Alternator, Aluminum Water pump, and Power Steering *
M\$118-69 with attached plastic P/S reservoir
M\$118-69B with attached billet aluminum P/S reservoir
M\$118-69R with P/S pump for remote reservoir

*Specify finish (Gloss or Matte Black) and steering type (GM steering box, traditional, Mustang II, or center take-off rack&pinion) when ordering







Available Finishes:

*Specify color when ordering: P=Bright Polished M=Raw Machined BA=Gloss Black Anodized BK=Gloss Black CA=Clear Anodized CL=Protective Clear Coat MB=Matte Black R=Bright Red B=Bright Blue W=Gloss White CK=Cerakote



Serpentine Pulley Drive Systems Small Block Ford

Small Block Ford Serpentine Pulley Kits come with everything you need to accessorize the front of your engine including a billet aluminum timing cover for easy installation. The cover does NOT have a provision for a fuel pump (the cover requires use of an electric pump). Kits are designed for use with factory four bolt pattern balancers with a maximum diameter of 6.40" and a measurement from the face (pulley mounting surface) to the block surface of 4.70". Aftermarket dampers can be purchased for engines requiring a 28 oz externally balanced model. Front sump oil pan applications require a new dipstick and tube assembly (sold separately).





Complete System with A/C, 170 amp Alternator, Aluminum Water pump, and Power Steering * (See page 6-7 for more details.)

ANCI 07:63

MS107-63 with attached plastic P/S reservoir MS107-63B with attached billet aluminum P/S reservoir

MS107-63B with attached billet aluminum P/S reservor
MS107-63R with P/S pump for remote reservoir

MS107-73 Dipstick and Tube assembly for front sump oil pans

MS107-64 without P/S pump

*Specify finish (machined, polished, color) and steering type (GM steering box, traditional, Mustang II, or center take-off rack&pinion) when ordering

System without Air Conditioning, includes 170 amp Alternator,

Aluminum Water pump, and Power Steering *

MS107-65 with attached plastic P/S reservoir

MS107-65B with attached billet aluminum P/S reservoir
MS107-65R with P/S pump for remote reservoir
MS117-50 Water Pump Pulley for Mechanical Fan

Small Block Ford 289-351W Raven Series 🗥

Complete System with All Black components; A/C, 170 amp Alternator, Aluminum Water pump, and Power Steering* (See page 6-7 for more details.)

MS118-63 with attached plastic P/S reservoir

MS118-63B with attached billet aluminum P/S reservoir

MS118-63R with P/S pump for remote reservoir

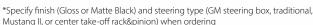
MS107-73 Dipstick and Tube assembly for front sump oil pans

MS118-64 without P/S pump

System without Air Conditioning, includes 170 amp Alternator, Aluminum Water pump, and Power Steering *

MS118-65 with attached plastic P/S reservoir MS118-65B with attached billet aluminum P/S reservoir

MS118-65R with P/S pump for remote reservoir
MS117-50 Water Pump Pulley for Mechanical Fan







Available Finishes:

*Specify color when ordering: **P**=Bright Polished **M**=Raw Machined **BA**=Gloss Black Anodized **BK**=Gloss Black **CA**=Clear Anodized **CL**=Protective Clear Coat **MB**=Matte Black **R**=Bright Red **B**=Bright Blue **W**=Gloss White **CK**=Cerakote

S-Drive

Serpentine Pulley Drive Systems Cleveland Ford

Ford Cleveland kits utilize two six rib serpentine belts and are designed for use with factory four bolt pattern balancers. Our drive system's brackets and pulleys are CNC-machined from high quality billet aluminum. The pulley system also includes the necessary stainless steel fasteners as well as the highest quality name-brand components including a Powermaster 170 amp alternator, Gates tensioner, serpentine belts, Sanden style A/C compressor, and GM Type II power steering pump with three optional reservoir configurations (Ford Cleveland kits DO NOT include a water pump). S-Drive kits are available in seven custom





Cleveland Ford 351C

Complete System with A/C, 170 amp Alternator, and Power Steering *

See page 6-7 for more details.

with attached plastic P/S reservoir MS107-66 MS107-66B with attached billet aluminum P/S reservoir

MS107-66R with P/S pump for remote reservoir

MS117-54 Water Pump Pulley for Mechanical Fan

*Specify finish (machined, polished, color) and steering type (Ford steering box, traditional, Mustang II, or center take-off rack&pinion) when ordering

ORDER ONLINE 24/7 WWW.EDDIEMOTORSPORTS.COM

Cleveland Ford 351C Raven Series 🗥

Complete System with All Black components: A/C, 170 amp Alternator, and Power Steering *

See page 6-7 for more details.

with attached plastic P/S reservoir MS118-66 MS118-66B with attached billet aluminum

P/S reservoir

MS118-66R with P/S pump for remote reservoir

MS117-54 Water Pump Pulley for Mechanical Fan

*Specify finish (Gloss or Matte Black) and steering type (Ford steering box, traditional, Mustang II, or center take-off rack&pinion) when ordering



Available Finishes:

*Specify color when ordering: P=Bright Polished **M**=Raw Machined **BA**=Gloss Black Anodized **BK**=Gloss Black **CA**=Clear Anodized **CL**=Protective

Clear Coat MB=Matte Black R=Bright Red **B**=Bright Blue **W**=Gloss White

CK=Cerakote

Serpentine Pulley Drive Systems Pontiac V-8 Engines 326-455





Available Finishes:

*Specify color when ordering: P=Bright Polished M=Raw Machined BA=Gloss Black Anodized **BK**=Gloss Black **CA**=Clear Anodized **CL**=Protective Clear Coat MB=Matte Black R=Bright Red B=Bright Blue **W**=Gloss White **CK**=Cerakote



1964-68 Early Model -Eight Bolt Water Pump 🗥

Complete System with A/C, 170 amp Alternator, Cast Iron 8 Bolt Water pump, and Power Steering * (See page 6-7 for more details.)

MS117-60 with attached plastic P/S reservoir with attached billet aluminum P/S reservoir MS117-60B MS117-60R with P/S pump for remote reservoir

MS117-61 without P/S pump

Water Pump Pulley for Mechanical Fan

*Specify finish (machined, polished, color) and steering type (GM steering box, traditional, Mustang II, or center take-off rack&pinion) when ordering

1964-68 Early Model Raven Series -Eight Bolt 🗥

Complete System with All Black components; A/C, 170 amp Alternator, Cast Iron 8 Bolt Water pump, and Power Steering* (See page 6-7 for more details.)

MS118-70 with attached plastic P/S reservoir MS118-70B with attached billet aluminum P/S reservoir MS118-70R with P/S pump for remote reservoir

without P/S pump MS118-71

MS117-56 Water Pump Pulley for Mechanical Fan

*Specify finish (Gloss or Matte Black) and steering type (GM steering box, traditional, Mustang II, or center take-off rack&pinion) when ordering

1969 & Up Late Model - Eleven Bolt Water Pump 🗥

Complete System with A/C, 170 amp Alternator, Aluminum 11 Bolt Water

pump, and Power Steering * (See page 6-7 for more details.) MS117-65 with attached plastic P/S reservoir

MS117-65B with attached billet aluminum P/S reservoir

MS117-65R with P/S pump for remote reservoir

MS117-66 without P/S pump

MS117-58 Water Pump Pulley for Mechanical Fan

*Specify finish (machined, polished, color) and steering type (GM steering box, traditional, Mustang II, or center take-off rack&pinion) when ordering

1969 & Up Late Model Raven Series -Eleven Bolt 🗥

Complete System with All Black components; A/C, 170 amp Alternator, Aluminum 11 Bolt Water pump, and Power Steering

*(See page 6-7 for more details.)

MS118-75 with attached plastic P/S reservoir with attached billet aluminum P/S reservoir MS118-75B

MS118-75R with P/S pump for remote reservoir MS118-76

without P/S pump

Water Pump Pulley for Mechanical Fan

*Specify finish (Gloss or Matte Black) and steering type (GM steering box, traditional, Mustang II, or center take-off rack&pinion) when ordering



V Drive V-belt Pulley Systems

Our V Drive Systems offer the same complete, compact design and simple installation as our popular Serpentine Drive systems but at a more affordable price. These kits are equipped to work with electric or mechanical fans.







Available Finishes:

*Specify color when ordering: P=Bright Polished
M=Raw Machined BA=Gloss Black Anodized
BK=Gloss Black CA=Clear Anodized CL=Protective
Clear Coat MB=Matte Black R=Bright Red B=Bright
Blue W=Gloss White CK=Cerakote

V Drive -Small Block 🗥

Complete System with A/C, 170 amp Alternator, Aluminum Water pump,

and Power Steering * (See page 6-7 for more details.)

MS107-90 with attached plastic P/S reservoir

MS107-90B with attached billet aluminum P/S reservoir

MS107-90R with P/S pump for remote reservoir

MS107-91 without P/S pump

*Specify finish (machined, polished, color) and steering type (GM steering box, traditional, Mustang II, or center take-off rack&pinion) when ordering

System without Air Conditioning, includes 170 amp Alternator,

Aluminum Water pump, and Power Steering *

MS107-92 with attached plastic P/S reservoir

MS107-92B with attached billet aluminum P/S reservoir MS107-92R with P/S pump for remote reservoir

V Drive Raven Series - Small Block 🔈

Complete System with All Black components; A/C, 170 amp Alternator, Aluminum Water pump, and Power Steering* (See page 6-7 for more details.)

MS118-30 with attached plastic P/S reservoir

MS118-30B with attached billet aluminum P/S reservoir
MS118-30R with P/S pump for remote reservoir

MS118-31 without P/S pump

System without Air Conditioning, includes 170 amp Alternator, Aluminum Water pump, and Power Steering

MS118-32 with attached plastic P/S reservoir

MS118-32B with attached billet aluminum P/S reservoir

MS118-32R with P/S pump for remote reservoir

*Specify finish (Gloss or Matte Black) and steering type (GM steering box, traditional, Mustang II, or center take-off rack&pinion) when ordering

V Drive -Big Block 🗥

Complete System with A/C, 170 amp Alternator, Aluminum Water pump,

and Power Steering * (See page 6-7 for more details.)

MS107-95 with attached plastic P/S reservoir

MS107-95B with attached billet aluminum P/S reservoir

MS107-95R with P/S pump for remote reservoir

MS107-96 without P/S pump

*Specify finish (machined, polished, color) and steering type (GM steering box, traditional, Mustang II, or center take-off rack&pinion) when ordering

System without Air Conditioning, includes 170 amp Alternator,

Aluminum Water pump, and Power Steering *

MS107-97 with attached plastic P/S reservoir

MS107-97B with attached billet aluminum P/S reservoir

MS107-97R with P/S pump for remote reservoir

V Drive Raven Series-Big Block 💩

Complete System with All Black components; A/C, 170 amp Alternator, Aluminum Water pump, and Power Steering* (See page 6-7 for more details.)

MS118-95 with attached plastic P/S reservoir MS118-95B with attached billet aluminum P/S reservoir

M\$118-95R with P/S pump for remote reservoir without P/S pump

System without Air Conditioning, includes 170 amp

Alternator, Aluminum Water pump, and Power Steering *
MS118-97 with attached plastic P/S reservoir
MS118-97B with attached billet aluminum P/S reservoir
MS118-97R with P/S pump for remote reservoir

*Specify finish (Gloss or Matte Black) and steering type (GM steering box, traditional, Mustang II, or center take-off rack&pinion) when ordering



Billet Aluminum Thermostat Housings

Available for Small Block, Big Block and LS Chevys. Made in the USA from 6061-T6 billet aluminum, these housings feature a 360 degree swivel design that allows for correct hose alignment. The housings have an 80 degree outlet position and accept 1-1/2" radiator hoses. Small and big block Chevy housings utilize an O-ring seal eliminating the need for a gasket or sealer. LS Chevy housings replace stock pieces that have mounting holes with a 3" center-to-center dimension ONLY. These also utilize the stock factory seal with a 2 ½"OD (sold separately). Available in black or clear anodized, raw machined, and bright polished finishes. Specify when ordering.



Thermostat Housing for Small & Big Block Chevy 💩

MS106-85M Machined
MS106-85P Polished
MS106-85CA Clear Anodized
MS106-85BA Gloss Black Anodized



Thermostat Housing for LS Chevy * 🚲

MS106-90M Machined
MS106-90P Polished
MS106-90CA Clear Anodized
MS106-90BA Gloss Black Anodized

*ONLY replaces housing with 3" center-to-center mounting holes.



Thermostat and Seal 🕮

MS106-75T

MS106-75S Seal F

Seal Ring for LS Chevy 187° Thermostat and seal ring for LS Chevy









LT1 Gen V Chevy **Accessory Kits**

LT1 Gen V Chevy Power Steering Kit 🗥

Add power steering to your new LT1. The kit works in conjunction with the stock LT1 Front Engine Accessory Drive and comes complete with a GM Type II power steering pump, all necessary billet aluminum brackets and pulleys, stainless steel fasteners, and a belt. The kit requires the use of an ATI Racing #917314 (or equivalent) six rib damper (sold separately).

MS107-19 with attached plastic P/S reservoir

MS107-19B with attached billet aluminum P/S reservoir

MS107-19R with P/S pump for remote reservoir

MS100-18 ATI Racing Damper

*Specify finish (machined, polished, color) and steering type (GM steering box, traditional, Mustang II, or center take-off rack&pinion) when ordering



The kit works in conjunction with the stock LT1 Front Engine Accessory Drive and gives you everything you need to install a compact Sanden SD7 air conditioning compressor for use with aftermarket air conditioning applications. The complete kit comes with a new compressor, all necessary billet aluminum brackets, compressor manifold, pulley cover, and stainless steel fasteners.

MS107-98M MS107-98P Polished Machined MS107-98XX Specify Color



LT1 Gen V Chevy AC Delete Kit 🗥

The kit works in conjunction with the stock LT1 Front Engine Accessory Drive for applications where air conditioning is not used.

MS107-23M MS107-23P Polished Machined MS107-23XX Specify Color

LS Chevy Damper 💩

This SFI Approved balancer has a 6.325" diameter and requires the use of an aftermarket crank pulley like those found in Eddie Motorsports S-Drive Serpentine Belt Pulley kits (The balancer DOES NOT have integral serpentine belt grooves). This is a two piece unit with a CNC-machined aluminum outer shell and a steel hub. Also requires a new crank bolt for installation. Will not work on engines equipped with Variable Valve Timing (VVT).

MS100-27 Damper MS100-11F LS Damper Bolt

MS100-11S LS Harmonic Balancer w/Steel Hub



EMI

EDDIE MOTORSPORTS

Billet Remote Power Steering Reservoir

When power steering reservoir clearance is an issue, our Billet Remote Reservoirs can be easily mounted up and out of the way. Remote tanks also have more capacity than attached reservoirs keeping the power steering fluid cooler. With an 18 oz capacity, the tanks are 9 1/2" tall, 2 3/4" round, and include an adjustable billet mounting bracket for easy installation. The reservoirs include a -6 AN pressure fitting and -10 AN return fitting. Available in raw machined and bright polished finish as well as a variety of Fusioncoat and anodized finishes.

MS107-80

Remote Reservoir





Billet Radiator Overflow Tanks

Machined from 6061-T6 aluminum. Billet Aluminum Radiator Overflow Tanks are built to match our remote Power Steering tanks. With an 18 oz capacity, the tank is 9 ½" tall, 2 34" round and feature a pressin, double o-ring cap and an internal return tube. The billet tanks have 5/16 hose fittings on the inlet and outlet and include an adjustable billet mounting bracket for easy installation. Available in raw machined or bright polished finish as well as a variety of Fusioncoat and anodized

> MS107-88XX Radiator Overflow Tank

finishes.



Billet Bolt-on Power Steering Reservoir

Machined from 6061-T6 aluminum, one of these Billet Power Steering tanks will add the finishing touch to any customized engine compartment. Offered as an option on many of our S-Drive pulley systems, the tanks are a replacement for the plastic reservoirs on GM type II pumps. The reservoirs are bolt-on for easy and positive installation and do not rely on the frustrating stock steel clips for fastening. Our billet aluminum reservoirs won't crack or leak like plastic tanks can! The reservoirs utilize a -8 AN return fitting. Specify finish when ordering.



MS107-81M Bolt on Machined MS107-81P Bolt on Polished MS107-81XX Bolt on Color





PHONE ORDERS: 1-888-813-1293

Power Steering Hardline 🗥

This custom line works on GM type II pumps with 16mm x 1.5 threads to adapt to a -6 AN pressure line. Standard equipment in our S-Drive kits with attached power steering tanks, the stainless steel line wraps around the back of the power steering pump to route your line cleanly out of the work.

to route your line cleanly out of the way. The kit comes complete with 16mm to -6 AN adapter fitting.

MS100-03L Power Steering Hardline

*Specify color when ordering: **P**=Bright Polished **M**=Raw Machined **BA**=Gloss Black Anodized **BK**=Gloss Black **CA**=Clear Anodized **CL**=Protective Clear Coat **MB**=Matte Black **B**=Blue **R**=Red **W**=White **CH**=Chrome **CK**=Cerakote

Power Steering Line Kits 🛦

Kits provide stainless braided/Teflon lines and steel fittings to connect your power steering to our S-Drive or V Drive Pulley kits.





MS107-30 MS107-30R	1965-79 Attached Plastic Reservoir & GM gearbox 1965-79 EMS Remote Billet Reservoir & GM gearbox
MS107-33	1965-79 Attached Billet Reservoir w/-6 return & GM gearbox
MS107-38	1965-79 Attached Billet Reservoir w/-8 return & GM gearbox
MS107-31	1980-up Attached Plastic Reservoir & GM gearbox or GM rack & pinion
MS107-31R	1980-up EMS Remote Billet Reservoir & GM gearbox or GM rack & pinion
MS107-34	1980-up Attached Billet Reservoir w/-6 return & GM gearbox or GM rack & pinion
MS107-36	1980-up Attached Billet Reservoir w/-8 return & GM gearbox or GM rack & pinion
MS107-32	Ford TRW rack & pinion with 1 piece aluminum housing. Used in most aftermarket Mustang II front ends (i.e. Heidts, Fatman, TCI, etc). With attached Plastic Reservoir
MS107-32R	EMS Remote Billet Reservoir and Ford TRW rack & pin ion with 1 piece aluminum housing. Used in most after market Mustang II front ends (i.e. Heidts, Fatman, TCI, etc).
MS107-35	Ford TRW rack & pinion(same as above) With attached Billet Reservoir w/-6 return
MS107-39	Ford TRW rack & pinion(same as above) With attached Billet Reservoir w/-8 return

Universal Billet Aluminum Adjusting Rods 🗥

Add adjustability to your accessory mounting brackets. The rods come with steel 3/8" right and left hand rod ends. The rod adjusts out 1-1/2" from the specified dimension, measured from the center of the rod end mounting holes. Available in a bright polished or raw machined finish as well as a variety of Fusioncoat or anodized finishes. Sold individually.



MS105-49M

MS105-49P

MS105-49XX



-10 return line (36"long) & hose ends only for use with

remote reservoir.

*Specify color when ordering: **P=**Bright Polished **M=**Raw Machined **BA=**Gloss Black Anodized BK=Gloss Black CA=Clear Anodized CL=Protective Clear Coat MB=Matte Black B=Blue R=Red W=White CK=Cerakote

17" Machined

17" Polished

17" Color

MS107-37



MS105-44M

MS105-44P

MS105-44XX

9" Machined

9" Polished

9" Color

Engine Components

GM Type II Power Steering Pumps 🗥

These cast aluminum pumps are the perfect upgrade when replacing your power steering system. Models are available with a plastic or billet aluminum attached reservoir or configured for use with a remote mounted reservoir. The pumps have a 17MM main shaft, three 8MM-1.25 mounting holes, and are available with a natural cast, bright polished, or black finish. Pumps are also available without threaded mounting holes for replacement of Eddie Motorsports (and other brand) pulley systems. All pumps come with pressure valves for both power steering gearboxes (high flow) and rack & pinion (low flow).

Pump for use with a remote reservoir A

(sold separately) Pump has -6 AN Pressure fitting, -10AN return fitting, and 8MM-1.25 threaded mounting bosses. Specify pump finish.

MS100-70XX Power Steering Pump

Eddie Motorsports replacement with 5/16 mounting holes

MS100-71XX Power Steering Pump



Pump with plastic attached reservoir A

Pump has -16MM x 1.5 female pressure fitting and -3/8" barbed return fitting with 8MM-1.25 threaded mounting holes. Specify pump finish.

MS100-72XX Power Steering Pump

Eddie Motorsports replacement with 5/16 mounting holes

MS100-73XX Power Steering Pump

Pump with billet aluminum attached reservoir 🗥

Pump has -16MM x 1.5 female pressure fitting and -8AN return fitting with 8MM-1.25 threaded mounting holes. Specify reservoir finish.

MS100-72MXX Nautural Cast Pump MS100-72PXX Polished Pump MS100-72BKXX Black Pump

Eddie Motorsports replacement with 5/16 mounting holes

MS100-73MXX Natural Cast Pump MS100-73PXX Polished Pump MS100-73BKXX Black Pump



Must be used with a plastic or billet aluminum attached reservoir (sold separately). With 8MM-1.25 threaded mounting holes. Specify pump finish.

MS100-74XX Pump Only

Eddie Motorsports replacement with 5/16 mounting holes

MS100-75XX Pump Only



Aluminum Water Pumps 🗥

There's no easier way to drop a few pounds off of the front of your engine than by installing an aluminum water pump. Aluminum can also give your engine a more custom look. Eddie Motorsports now carries high quality aluminum short water pumps for Small Block, Big Block, and LS Chevys. Available in natural cast, black, and bright polished finishes with standard rotation (for V-belt systems) and reverse rotation (for serpentine belt systems) configurations. Specify finish when ordering.

MS100-30XX	SB Chevy Reverse
MS100-34XX	,
	SB Chevy Standard
MS100-36XX	BB Chevy Reverse
MS100-37XX	BB Chevy Standard
MS100-38XX	LS Chevy Reverse



Air Conditioning Compressors

Sanden SD7 style air conditioning compressors have become the industry standard for compact, custom installations. Eddie Motorsports now offers these universal compressors in several configurations for v-belt, 6 rib and 8 rib serpentine belt applications. Available in natural cast, black, and bright polished finishes, the compressors are machined to accept our billet aluminum A/C manifold. Specify finish when ordering.

MS100-61XX	Serpentine Belt Machined
	for Billet Manifold

MS100-63XX V-Belt Machined for Billet

Manifold

Serpentine belt 8-rib MS100-65XX machined for billet

mainifold

MS100-47XX Billet Aluminum Manifold

with -10 and -8 A/C hose

connections



Air Compressor Manifold 🗥

This billet aluminum manifold bolts to Sanden style SD-7 compressors to accept industry standard -8 and -10 refrigeration O-ring fittings/lines. Use may require machining the compressor for installation. Includes stainless steel fasteners. Available in seven custom finishes, specify when ordering.

MS107-47XX

Specify Color -8AN & -10AN MS107-47SXX

Specify Color -8 & -10



Heat Shrink Hose Clamps 🗥

Don't trust your engine to just any hose clamps. Try these all new, heat-sensitive, thermoplastic clamps that seal better in all conditions and temperature extremes. All you need to install them is an ordinary heat gun. Yes, that's it! Measure accurately to determine the correct size clamp and apply heat until the clamp shrinks and makes a secure, hard plastic seal. Not only do the clamps bond better than a traditional screw type clamp, they are thinner and far more visibly pleasing in your hot rod's dressed-up engine bay. Clamps are sold individually.





MS106-55	1/4" I.D X 1/2"-11/16" Hose O.D.
MS106-56	3/8" I.D. X 11/16"-13/16" Hose O.D.
MS106-57	1/2" I.D. X 13/16"-15/16" Hose O.D.
MS106-58	5/8" I.D. X 15/16"-1 1/16" Hose O.D.
MS106-59	3/4" I.D. X 1 1/16"-1 3/16" Hose O.D.
MS106-60	7/8" I.D. X 1 ¾6"- 1 ¾6" Hose O.D.

MS106-61 1"I.D. X 1 ¾6"-1 ½" Hose O.D.
MS106-62 1 ¼"I.D. X 1 ½"-1 3/4" Hose O.D.
MS106-63 1 ½"I.D. X 1 ¾"-2" Hose O.D.
MS106-64 1 ¾"I.D. X 2 "-2 ¼" Hose O.D.
MS106-65 2"I.D. X 2 ¼"-2 ½" Hose O.D.

Hose Fittings

We stock a multitude of fittings in chrome brass and we manufacture our own billet aluminum and stainless steel fittings to help simplify and enhance your hot rod's plumbing.





Chrome Brass 90° Fittings 🚲

MS115-1438-90	1/4 NPT - 3/8 Hose
MS115-3838-90	3/8 NPT - 3/8 Hose
MS115-3812-90	3/8 NPT - 1/2 Hose
MS115-3858-90	3/8 NPT-5/8 Hose
MS115-1238-90	1/2 NPT-3/8 Hose
MS115-1212-90	1/2 NPT-1/2 Hose
MS115-1258-90	1/2 NPT-5/8 Hose
MS115-1234-90	1/2 NPT-3/4 Hose



Chrome Brass Straight Fittings 💩

MS115-1438	1/4 NPT - 3/8 Hose
MS115-3838	3/8 NPT - 3/8 Hose
MS115-3812	3/8 NPT - 1/2 Hose
MS115-3858	3/8 NPT-5/8 Hose
MS115-1238	1/2 NPT-3/8 Hose
MS115-1212	1/2 NPT-1/2 Hose
MS115-1258	1/2 NPT-5/8 Hose
MS115-1234	1/2 NPT-3/4 Hose

1EM

EDDIE MOTORSPORTS



Aluminum Hidden Hinge



Aluminum Hidden Hinge (Long) 🚲

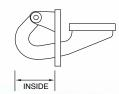
Aluminum long hidden hinges. Can be used in various applications. Measures 5'' outside X $2\frac{1}{4}''$ inside. Sold in pairs.

MS149-13P Polished MS149-13XX Specify Color

Aluminum Hidden Hinge (Short)

Aluminum short hidden hinges. Can be used in various applications. Measures 2% outside X 2% inside. Sold in pairs.

MS149-12P Polished MS149-12XX Specify Color







Warner Linear Actuators

Eddie Motorsports sells a variety of 12 volt linear actuators and accessories.

Heavy Duty Actuators 🗥

500lb lifting capacity, available in three sizes

MS302-01W 18" stroke, 24" long in closed position MS302-02W 24" stroke, 30" long in closed position

*Note: All sales are final on any and all electrical items.





Actuator Accessories 4

MS302-08 Heavy Duty Actuator

mounting brackets (sold individually)

MS302-07SS Stainless steel quick

release actuator pin

MS302-33 Forward-Reverse relay- allows the

use of a single pole switch to

operate actuators

*Note: All sales are final on any and all electrical items.



Halo Touring Series Seat 🗥

Designed with mild bolstering, thinner bottom and backrest for tighter cabin spaces and Pickup truck application fitments.

- Reclines to full layback position
- Manual adjustable lumbar are a standard option
- Sliders with a center release
- Mild Bolstering for easy access
- Enigneered leather seating surface with matching vinyl sides and back

MS700-10XX Touring Series Seat with Wheel Style Cover

MS700-20XX Touring Series Seat with Aircraft Style Cover





**See page 29 for seat options and other additional information.



Halo GT Series Seat 🗥

Designed with enhanced bolstering, for to hold in place during spirited driving.

- Reclines to full layback position
- · Manual adjustable lumbar
- Sliders with center releasing bar
- Engineered leather seating surface with matching vinyl side and back.

MS700-30XX

GT Series Seat with Wheel

Style Cover

MS700-40XX

GT Series

Aircraft



21 3/4"



**See page 29 for seat options and other additional information.

> *Specify color of billet components when ordering: P=Bright Polished BA=Gloss Black Anodized HL= Highlight BK=Gloss Black CA=Clear Anodized CL=Protective Clear Coat MB=Matte Black B=Blue R=Red W=White CK=Cerakote



• T-60 utilizes the similar bolster heights as the Touring Bucket seat for ease of access. Lumbar feature not

• Billet cup holders as well as billet seat components.

MS700-50XX

Touring Series Seat with Wheel Style Cover

MS700-60XX

Touring Series Seat with Aircraft Style Cover

T-60 Bench Seat colors, Blue, Saddle, Tan, Red, Grey, and Black





Halo EVO-60 Bench Seat 🗥

EVO-60 utilizes the similar bolster heights as the Touring Bucket seat for ease of access.

• Fold down armrest with Billet cupholders

· Bottom seat storage compartment

· Billet components on sides and storage compartment.



Billet cup holders in the armrest fold down



seat storage

compartment



MS700-70XX

EVO-60 Bench with Wheel Style Cover

MS700-80XX

EVO-60 Bench with Aircraft Style Cover

Halo Seat Additional Info and Options

All Halo Seats and Benches come with the following • High density molded foam

• Grey french Stitching

• Manual Lumbar Control (excluding T-60 Bench) • Elastic belts that support backs and bottoms

• Powdercoated black frames

• Billet components are available in Wheel Style or Aircraft Style



Grey French Stitching

Manual Lumbar Controls >



Aircraft Style

- Wheel Style

*Available in seven different finishes. including Highlight







PHONE ORDERS: 1-888-813-1293

Powdercoated Black Frames

Eddie Motorsports Billet Aluminum Hood Hinges

Eddie Motorsports' billet aluminum hood hinges are CNC machined to perfection in the USA from high quality 6061-T6 billet aluminum. Our hinges provide a stunning alternative to your car's unsightly stock stamped steel hinges and springs. Enhanced by nitrogen filled gas struts and sealed bearings, Eddie Motorsports' hinges give your hood outstanding stability and flawless operation that is simply not possible with 40-50 year old stock hinges. Eddie Motorsports is the world's largest manufacturer of billet aluminum hood hinges. We have the biggest selection of hinges for muscle cars and trucks in the industry and the widest range of custom finish options.



ORDER ONLINE 24/7 WWW.EDDIEMOTORSPORTS.COM

Kinetic Hood Hinges

Kinetic hood hinges are available for most exsisting Eddie Motorsports car and truck fitments. Bring your ride to the next level. Using the same T-6061 as the aerospace industry, these hinges are strong enough for anything from your daily ride to your weekend cruiser. The precision cut accent windows are sure to bring any engine compartment up a notch. Each pivot point gets a smooth sealed bearing and nitrogen charged strut to aid in popping that hood at your next meet or Show n Shine. Increased adjustability means body lines you can be proud of.



Billet Aluminum Hood Hinges

Eddie Motorsports hood hinges are not only of the highest quality, but are a great value as well. Our hood hinges are sold in pairs and come complete with the nitrogen gas struts and all of the necessary stainless steel mounting hardware. Our hinges are available in machined or a polished finish, as well as a variety of Fusioncoat and anodized colors.

Lightning Hood Hinges

The Lightning series includes a custom machined window design for the enthusiast who's looking for a more elaborate look for his or her application. Now available in all finishes.





1967-1969 CAMARO* 📤 1963-1964 IMPALA 🚵

MS148-50M Machined MS148-42M Machined MS148-36M Machined MS148-50P Polished MS148-42P Polished MS148-36P Polished MS148-50XX Specify MS148-42XX Specify MS148-36XX Specify Color Color Color

1964 CHEVELLE

1965-1967 IMPALA 🗥 MS148-56M Machined MS148-43M Machined MS148-56P Polished MS148-43P Polished MS148-56XX Specify MS148-43XX

Color

Specify Color

1964-1967 CUTLASS 🗥

1964-1967 GTO 💩

MS148-46M Machined MS148-46P Polished MS148-46XX Specify Color



Machined MS148-51M Machined MS148-55M Polished Polished MS148-55P MS148-51P MS148-55XX Specify MS148-51XX Specify Color Color

*Hinges will not clear 11" brake boosters.



*Specify color when ordering: P=Bright Polished M=Raw Machined BA=Gloss Black Anodized

BK=Gloss Black CA=Clear Anodized CL=Protective Clear Coat MB=Matte Black B=Blue R=Red W=White CK=Cerakote

MS149-52P

Stainless Steel Gas Struts

The stainless steel nitrogen filled gas struts that we use on our hinges are of the highest quality for years of uncompromised performance. They are available in various strengths to accommodate a wide variety of hood weights. All of our hinges are supplied with a strut that we have predetermined, through our R&D process, to be the correct pressure rating. In cases where your application is different or unusual, notify us and we will be happy to supply you with the appropriate strut for your use. See page 45 for a complete listing of our struts.







MS149-50XX Specify Color MS147-50XX Kinetic -Specify Color

1967-1969 FIREBIRD*

MS149-51XX Specify Color MS147-51XX Kinetic -Specify

MS149-39M MS149-39P Color

MS149-39XX

1970-1981 CAMARO 🚲

MS149-52M Machined MS149-52P Polished MS149-52XX Specify Color

1970-1981 FIREBIRD 🗥

Machined Polished Specify Color

*Hinges will not clear 11" brake boosters.







** Does not clear the factory A/C box

*Specify color when ordering: **P**=Bright Polished **M**=Raw Machined **BA**=Gloss Black Anodized **BK**=Gloss Black **CA**=Clear Anodized **CL**=Protective Clear Coat **MB**=Matte Black **B**=Blue **R**=Red **W**=White **CK**=Cerakote

^{***}Many 1968 Chevelle aftermarket hoods require the use of 1969 Chevelle hood hinges. Verify the center to center measurement of the hood plate mounting bolts on your hood before ordering. Stock '68 Chevelles are 12 1/4," '68 Chevelle aftermarket hoods are 14 3/4".



*Specify color when ordering: P=Bright Polished M=Raw Machined BA=Gloss Black Anodized BK=Gloss Black CA=Clear Anodized CL=Protective Clear Coat MB=Matte Black B=Blue R=Red W=White CK=Cerakote



ORDER ONLINE 24/7 WWW.EDDIEMOTORSPORTS.COM

MPALA HINGES

EDDIÉ MOTORSPORTS



IMPALA BILLET HOOD HINGES

1959-1960 IMPALA 🔈 1962 IMPALA 🗥

MS149-77XX Specify Color MS149-33XX Specify Color MS147-77XX Kinetic Specify MS147-33XX

Specify Color

Color Color 1965-1967 IMPALA 📤

Spcify Color MS149-43XX Kinetic Specify MS147-43XX Kinetic Specify MS147-44XX Color

MS149-44XX Machined Kinetic Specify

1969-1970 IMPALA 🗥

Color

1961 IMPALA* 🗥

MS149-32XX

MS147-32XX

1963-1964 IMPALA 🗥

MS149-42XX Specify Color Kinetic Specify MS147-42XX

Color

1968 IMPALA 💩

MS149-45XX Specify Color Kinetic Specify MS147-45XX Kinetic Specify Color

*hinges do not clear factory heater fan or AC evaporator

*Specify color when ordering: P=Bright Polished M=Raw Machined BA=Gloss Black Anodized

BK=Gloss Black **CA**=Clear Anodized **CL**=Protective Clear Coat **MB**=Matte Black **B**=Blue **R**=Red **W**=White **CK**=Cerakote

Color



CHEVY TRUCK BILLET HOOD HINGES

1947-1954 CHEVY TRUCK 🗥

MS149-27M Machined MS149-27P Polished MS149-27XX Color

Hinge strut kit with mounts only (for use with stock hood hinges) 🗥

MS148-27M Machined MS148-27P Polished MS148-27XX Color

1955-1957 CHEVY TRUCK 🗥

MS149-22XX Specify Color Kinetic Specify Color MS147-22XX

1958-1959 CHEVY TRUCK 🗥

Specify Color MS149-26XX MS147-26XX Kinetic Specify Color







*Specify color when ordering: P=Bright Polished M=Raw Machined BA=Gloss Black Anodized BK=Gloss Black CA=Clear Anodized CL=Protective Clear Coat MB=Matte Black B=Blue R=Red W=White CK=Cerakote



40



*Specify color when ordering: P=Bright Polished M=Raw Machined BA=Gloss Black Anodized BK=Gloss Black CA=Clear Anodized CL=Protective Clear Coat MB=Matte Black B=Blue R=Red W=White CK=Cerakote





*Specify color when ordering: P=Bright Polished M=Raw Machined BA=Gloss Black Anodized BK=Gloss Black CA=Clear Anodized CL=Protective Clear Coat MB=Matte Black B=Blue R=Red W=White CK=Cerakote



WARNING: Cancer and Reproductive Harm www.P65Warnings.ca.gov

BK=Gloss Black CA=Clear Anodized CL=Protective Clear Coat MB=Matte Black B=Blue R=Red W=White CK=Cerakote

Nitrogen Gas Struts

Since we first introduced our billet aluminum hood hinges in 2009, Eddie Motorsports has always used high quality, stainless steel nitrogen gas struts. We have since become the largest provider of these struts to the hot rod industry, selling thousands of units, not only for our own hinges, but for our competitor's hinges and their customers who have required an upgrade. Our large selection of available pressure ratings have made our struts desirable for achieving optimum performance from billet aluminum hood and trunk hinges.

Stainless Steel Gas Struts

Weight listed specifies the amount of force needed to begin the actuation of the strut. From the center-to-center of the mounting points, the struts measure 7 1/4" in the fully open position and 5 1/4" in the fully closed position. They are available in standard, heavy duty and for use with 10MM or 14MM ball stud mounts (sold separately). Struts are available in a stainless steel polish or a black finish and are sold individually.

Standard Stainless Steel Struts for use with 10MM ball stud mounts.

Sold individually:

Gas Strut 80 lbs -Polished MS149-60-080 MS149-60-080B Gas Strut 80 lbs -Black MS149-60-112 Gas Strut 112 lbs -Polished Gas Strut 168 lbs -Polished MS149-60-168 MS149-60-168B Gas Strut 168 lbs -Black MS149-60-236 Gas Strut 236 lbs -Polished MS149-60-236B Gas Strut 236 lbs -Black MS149-60-265 Gas Strut 265 lbs -Polished Gas Strut 265 lbs -Black MS149-60-265B

Heavy Duty Stainless Steel Struts for use with 14MM ball stud mounts.

Sold individually:

MS149-65-300 MS149-65-300B MS149-65-360 MS149-65-360B MS149-65-400 MS149-65-400B MS149-65-460 MS149-65-460B MS149-65-500 MS149-65-500B

Gas Strut 300 lbs -Polished Gas Strut 300 lbs -Black Gas Strut 360 lbs -Polished Gas Strut 360 lbs -Black

Gas Strut 400 lbs -Polished Gas Strut 400 lbs -Black

Gas Strut 460 lbs -Polished Gas Strut 460 lbs -Black Gas Strut 500 lbs -Polished

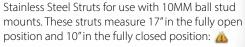
Gas Strut 500 lbs -Black

Black Steel Struts for use with 10MM ball stud mounts. Sold individually: A

MS149-60-168B Gas Strut 168 lbs

Black Steel Struts for use with 10MM ball stud mounts. These struts measure 12 1/2" in the fully open position and 8" in the fully closed position. Sold individually:





MS149-63-060 Gas Strut 60 lbs MS149-63-080 Gas Strut 80 lbs MS149-63-120 Gas Strut 120 lbs

Black Steel Struts for use with 10MM ball stud mounts. These struts measure 17 1/4" in the fully open position and 7 1/4" in the fully closed position. Sold individually: A

MS149-62-30 Gas Strut 30 lbs Gas Strut 60 lbs MS149-62-60







MS149-61 Replacement Ball Stud Mount 10MM X 5/16-18 threads

MS149-66 Replacement Ball Stud Mount 14MM X 5/16-18 threads

MS149-63 Replacement Pin Clip Struts using 10MM Ball Mount

MS149-64 Replacement Pin Clip Struts using 14MM Ball Mount





Billet Trunk Hinges

The trunk is probably the last thing most people think of when customizing their classic cars. But, Eddie Motorsports leaves no stone unturned when it comes to upgrading your ride. Our high quality aluminum hinges are CNC machined to perfection from a solid piece of aluminum and can vastly improve the look of your trunk compartment. Unless otherwise noted, our trunk hinges utilize nitrogen filled gas shocks and high quality Delrin bushings for a smooth reliable operation that is far superior to that of the stock hinges and their less-than-precise torsional springs. Designed as direct fit, "bolt on" parts, the hinges use the stock mounting holes (some minor drilling for the shock mount may be required). Sold in pairs.



1955-1957 CHEVY BEL AIR

Two door hard top and convertible 🗥

MS149-15M Machined MS149-15P Polished MS149-15XX Specify Color

Two door post and all four doors MS149-16M Machined MS149-16P Polished MS149-16XX Specify Color



Models offered with or without nitrogen strut for ease of operation. Models without strut work with the stock torsion springs. Strut kit only can be used with stock trunk hinges.

MS149-06M	Machined NO Strut Kit
MS149-06P	Polished NO Strut Kit
MS149-06XX	Color NO Strut Kit
MS148-06M	Machined with Strut Kit
MS148-06P	Polished with Strut Kit
MS148-06XX	Color with Strut Kit
MS148-07M	Strut Kit Only Machined
MS148-07P	Strut Kit Only Polished
MS148-07XX	Strut Kit Only Color



1967-1969 CAMARO/FIREBIRD 💩

MS149-05M Machined MS149-05P Polished MS149-05XX Specify Color

*Trunk hinges will not work on convertibles or cars equipped with wheel tubs.



1960-1962 IMPALA 🚲

Universal kit that will require you to determine the correct strut bracket placement for your car.


MS149-18M Machined MS149-18P Polished MS149-18XX Specify Color

1963-1964 IMPALA

MS149-17M Machined MS149-17P Polished MS149-17XX Specify Color

Unless otherwise noted, hinges will not work on convertibles or cars equipped with wheel tubs. *Specify color when ordering: **P**=Bright Polished **M**=Raw Machined **BA**=Gloss Black Anodized

BK=Gloss Black **CA**=Clear Anodized **CL**=Protective Clear Coat **MB**=Matte Black **B**=Blue **R**=Red **W**=White **CK**=Cerakote





BILLET TRUNK HINGES 1964-1965 CHEVELLE/ **GTO/LEMANS/TEMPEST**

MS149-08M Machined MS149-08P Polished MS149-08XX Specify Color

1966-1967 CHEVELLE/ **GTO/LEMANS/TEMPEST**

MS149-09M Machined MS149-09P Polished MS149-09XX Specify Color

1968-1972 CHEVELLE/ **MONTE CARLO/ GTO/** LEMANS/TEMPEST 🗥

MS149-10M Machined MS149-10P Polished MS149-10XX Specify Color

*Trunk hinges will not work on convertibles or cars equipped with wheel tubs.



BILLET TRUNK HINGES 1962-1965 NOVA 📤

MS149-11M Machined MS149-11P Polished MS149-11XX Specify Color

1966-1967 NOVA 💩

MS149-04M Machined MS149-04P Polished MS149-04XX Specify Color

*Trunk hinges will not work on convertibles or cars equipped with wheel tubs.



1965-1966 MUSTANG 🗥

Machined MS148-01M MS148-01P Polished MS148-01XX Specify Color

*For Coupes only-will not work on Fastbacks

*Trunk hinges will not work on convertibles or cars equipped with wheel tubs.

PHONE ORDERS: 1-888-813-1293

Unless otherwise noted, hinges will not work on convertibles or cars equipped with wheel tubs.

*Specify color when ordering: P=Bright Polished M=Raw Machined BA=Gloss Black Anodized

BK=Gloss Black **CA**=Clear Anodized **CL**=Protective Clear Coat **MB**=Matte Black **B**=Blue **R**=Red **W**=White **CK**=Cerakote

Billet Aluminum Battery Boxes for 1955-1956 Chevy Sedan 🚲

For that final touch of class in your engine compartment, add one of our billet aluminum battery boxes for 1955-1956 Chevys. Machined from 6061-T6 billet aluminum, these kits come with stainless steel mounting fasteners and are a direct bolt on replacement for your stock stamped steel tray. They clear our billet hood hinges with no modifications necessary. Models are available for Optima D34 and R34 and Group 78 side post batteries. Our billet battery boxes are available in raw machined, bright polish finishes as well as a variety of Fusioncoated colors and anodized colors.

MS374-50M	Group 78 Machined
MS374-50P	Group 78 Polished
MS374-50XX	Group 78 Color
MS374-55M	Optima Machined
MS374-55P	Optima Polished
MS374-55XX	Optima Specify Color





Tri-Five 55-57 Chevy Billet Hood Hinges

Eddie Motorsports hood hinges are not only of the highest quality, but are a great value as well. Our hood hinges are sold in pairs and come complete with the nitrogen gas struts and all of the necessary stainless steel mounting hardware. Our hinges are available in machined, polished, or chrome finish as well as a variety of Fusioncoat and anodized colors. See page 37 for more details.

1955-1956 Chevy 💩

MS149-30XX Specify Color MS149-31XX MS147-30XX Kinetic Specify Color MS147-31XX

1957 Chevy 💩

MS149-31XX Specify Color MS147-31XX Kinetic Specify Color

1955-1957 Chevy Sedan Billet Door Sill Plates 🔈

We didn't take any short cuts in manufacturing our billet aluminum sill plates. They are completely machined out of a solid piece of aluminum. We didn't quickly machine or bend a thin sheet to produce our plates. Fits two door models only. Door sills will not fit four door models. Sold in pairs and available in a variety of finishes.

ORDER ONLINE 24/7 WWW.EDDIEMOTORSPORTS.COM

MS274-25M Machined MS274-25P Polished MS274-25XX Specify Color



*Specify color when ordering: P=Bright Polished M=Raw Machined BA=Gloss Black Anodized BK=Gloss Black CA=Clear Anodized CL=Protective Clear Coat MB=Matte Black B=Blue R=Red W=White CK=Cerakote



Billet Hood Brace

Our billet CNC machined hood braces, supports, and latch assemblies for 1955-1957 Chevy Sedans are a must for today's Restomod builds. At Eddie Motorsports we are constantly developing custom products and offering them at an affordable price. Our billet under-hood pieces certainly hit this mark. When you combine these parts with a set of our billet hood hinges, you car's engine compartment appeal will be stunning. Installation for these direct replacement parts will require drilling out the rivets that hold the stock stamped-steel braces. They will be replaced by the new stainless steel fasteners. Will not clear stock radiator hose on six cylinder applications.



1955 Hood Brace 💩

Machined MS274-30M MS274-30P Polished MS274-30XX Specify Color

1956 Hood Brace 💩

MS274-31M Machined MS274-31P Polished MS274-31XX Specify Color

1957 Hood Brace 🗥

MS274-32M Machined MS274-32P Polished MS274-32XX Specify Color



Billet Hood Brace Supports 🗥

Use these in conjunction with our billet hood braces (may not work with stock braces). Sold in pairs.

1955 Chevy Supports 🗥

Machined MS274-35M Polished MS274-35P MS274-35XX Specify Color

1956 Chevy Supports 💩

MS274-36M Machined MS274-36P Polished MS274-36XX Specify Color

1957 Chevy Supports 🗥

MS274-37M Machined MS274-37P Polished MS274-37XX Specify Color





Billet Hood Latch and Support A

This two piece billet aluminum assembly is a direct replacement for the stock latch and support. It includes new stainless steel fasteners.

1955 Hood Latch and Support 🗥

MS274-40M Machined MS274-40P Polished MS274-40XX Specify Color

1956 Hood Latch and Support 🗥

MS274-41M Machined MS274-41P Polished MS274-41XX Specify Color

1957 Hood Latch and Support 🗥

MS274-42M Machined MS274-42P Polished MS274-42XX Specify Color

1955-57 Hood Latch Plate Only 🗥

MS274-43M Machined MS274-43P Polished MS274-43XX Specify Color

Billet Aluminum Camaro SS Hood Vents

Upgrade your pot metal ice cube trays with these billet aluminum vents. Machined from solid chunks of 6061-T6 aluminum, the two piece assembly includes an aluminum mesh screen (the vents are non-functional without any openings). Available for 1st generation Camaros, the vents can be purchased in raw machined or bright polished finish as well as a variety of our Fusioncoated or anodized colors.

1967-69 Camaro 🗥

MS275-20M Machined MS275-20P Polished MS275-20XX Specify Color







Stainless Steel Hood Adjusters

Machined completely from stainless steel (will not rust or corrode). Two styles to choose from, our original model and new Lightning series with a more elaborate custom machined adjusting nut. Check your existing hood adjusters for the correct size. Sold individually.

Original Hood Stop 🗥

MS275-37 1/4" Machined MS275-37P 1/4" Polished MS275-38 5/16" Machined MS275-38P 5/16" Polished MS275-39 7/16" Machined MS275-39P 7/16" Polished

Lightning Series 🗥

MS275-15M 1/4" Machined MS275-15P 1/4" Polished MS275-16M 5/16" Machined MS275-16P 5/16" Polished MS275-17M 7/16" Machined 7/16" Polished MS275-17P







Stainless Steel Door Striker Bolts 🛦

Replace your plain steel strikers with these attractive stainless steel parts. Strikers have 7/16-14 threads and fit most popular GM muscle cars. Available with plain or accented washers and in a raw machined or highly polished finish. Sold in pairs.

MS277-20M Plain Machined MS277-20P Plain Polished

MS277-21M Accent Dimples Machined MS277-21P Accent Dimples Polished

Specify finish when ordering **M**= Machined • **P** = Polished • **XX** = Color

Billet Aluminum Door Sill Plates We didn't take any short cuts in manufacturing our billet aluminum sill plates. They are completely CNC machined out of a solid piece of billet aluminum. We didn't quickly machine or bend a thin sheet to produce our plates. With our precision machining, you get a part that fits perfectly every time. Our sill plates are available in a raw machined or highly polished finish as well as a variety of Fusioncoated and anodized colors. Sold in pairs.

1967-1969 Camaro & Firebird 🗥

MS275-35M Machined MS275-35P Polished MS275-35XX Specify Color

1970-1981 Camaro & Firebird

MS275-95M Machined MS275-95P Polished MS275-95XX Specify Color

1964-1967 Chevelle /El Camino 🚲

MS275-96M Machined MS275-96P Polished MS275-96XX Specify Color

*Also fits 1964-1967 GTO, LeMans, Tempest, Cutlass, Skylark

1968-1972 Chevelle/El Camino 🗥

Machined MS275-97M MS275-97P Polished MS275-97XX Specify Color

*Also fits 1968-1972 GTO, LeMans, Tempest, Cutlass, Skylark, 1970-1972 Monte Carlo, 1969-1972 Grand Prix

1970-1981 Camaro Cowl Vent 🗥

One of our new products, this one piece precision CNC billet aluminum cowl vent assembly is designed to replace the stock plastic covers. It includes aluminum mesh inserts and stainless steel fasteners. Some drilling is required. Available in satin or bright polished finish as well as a variety of Fusioncoat and anodized finishes.



1967-68 Camaro **Billet Gas Cap**

Our gas caps are CNC machined to perfection. They are available engraved with an RS, SS, or plain center on the cap. Our gas caps are available in machined, polished, or in a variety of colors.



MS275-32XX

Specify Color



RS 🗥

MS275-33XX Specify Color



SS 🗥

MS275-34XX

Specify Color



*Specify color when ordering: **P=**Bright Polished **M=**Raw Machined **BA=**Gloss Black Anodized

BK=Gloss Black CA=Clear Anodized CL=Protective Clear Coat MB=Matte Black B=Blue R=Red W=White CK=Cerakote





Billet Taillight Bezels and Lenses

Our billet tail light bezels are CNC machined from a solid piece of aluminum. Our light bezels are available in standard and RS versions and are machined to factory size which enables you to use your existing light housings. Our 1967-68 Camaro tail light bezels also utilize the stock lenses (sold separately) or you can upgrade to one of our tail light kits that include new LED lights. Our 1969 Camaro tail lights come with new red lenses and are available with or without backup lights. Our tail light bezels are sold in pairs and are available in machined, polished, powder coated or anodized finishes.





MS275-40XX Specify Color

1967-1968 RS Taillight Kit with LED's 🔈

MS275-40KM Machined MS275-40KP Polished MS275-40KXX Specify Color



Specify Color MS275-42XX

1967-1968 Standard Taillight Kit with LED's A

MS275-42KM Machined MS275-42KP Polished MS275-42KXX Specify Color

*Specify color when ordering: P=Bright Polished M=Raw Machined BA=Gloss Black Anodized BK=Gloss Black CA=Clear Anodized CL=Protective Clear Coat MB=Matte Black B=Blue R=Red W=White CK=Cerakote

MS275-43XX

1969 Solid Panel Taillight Bezel & Lenses 🔈

Specify Color



Billet Taillight Bezels 1966-1967 Nova

Precision CNC machined from billet aluminum, these bezels come with stainless steel fasteners and gaskets. Kits are also available, complete with LED lights, three styles to choose from. Bezels are available in a variety of finishes. Sold in pairs.

Taillight Bezels Only 🚲

(must use with aftermarket LED lights)

MS275-48M Machined MS275-48P Polished MS275-48XX Specify Color

Tail light Kit with Bezels, One Piece LED Taillights (no backup lights), and Flashers &

MS275-41M Machined MS275-41P Polished MS275-41XX Specify Color

Tail light Kit with Bezels, LED Taillights and Backup Lights, and Flasher &

MS275-48KM Machined MS275-48KP Polished MS275-48KXX Specify Color

Tail light Kit with Bezels, One Piece Sequential LED Taillights (no backup lights), and Flashers &

MS275-41SM Machined MS275-41SP Polished MS275-41SXX Specify Color



Billet Headlight Bezels 1969 Camaro

Dress-up the headlights on your 1969 Camaro with a pair of our new bezels. Precision CNC machined from 6061 aluminum, we offer the bezels in two different styles and in a variety of finishes. Sold in pairs. Some drilling required for installation.

Smooth Style 💩

MS275-68M Machined MS275-68P Polished MS275-68XX Specify Color

Accent Style 🗥

MS275-69M Machined MS275-69P Polished MS275-69XX Specify Color



Camaro/Nova/El Camino Billet Side Marker Bezels

These billet aluminum bezels are a direct replacement part and include new stainless steel fasteners. Sold in pairs.



1969 Camaro 🗥

MS275-31M Front Machined
MS275-31P Front Polished
MS275-31XX Front Specify Color

MS275-47M Rear Machined MS275-47P Rear Polished MS275-47XX Rear Specify Color



1968 Camaro/1968-1969 Nova 1968-1969 El Camino 🔈

Works in front or rear.

MS275-36M Machined MS275-36P Polished MS275-36XX Specify Color

*Specify color when ordering: P=Bright Polished M=Raw Machined BA=Gloss Black Anodized BK=Gloss Black CA=Clear Anodized CL=Protective Clear Coat MB=Matte Black B=Blue R=Red W=White CK=Cerakote

Camaro, Firebird and Nova Fender Braces

At Eddie Motorsports, we realize that everybody has different tastes and requirements, that's why we manufacture three different types of Camaro fender braces. Our newest offering is our Billet Aluminum fender braces. Machined completely from the highest quality 6061-T6 aluminum, the new braces feature a race-inspired windowed design and can be customized to fit your build style with our optional aluminum inserts. 1970-1981 Camaro braces are also available machined to accept our hood pins. Our billet fender braces are sold in pairs and include stainless steel fasteners. All of our fender braces are available with a raw machined or highly polished finish or in a variety of our Fusioncoated colors. Sold in pairs.



1967-1969 Camaro and Firebird 1968-1979 Nova 🗥

(Nova and Firebird may require some drilling) MS275-18M Fender Braces Machined Fender Braces Polished MS275-18P MS275-18XX Fender Braces Color

MS275-19M MS275-19P MS275-19XX Insert Set Machined Insert Set Polished Insert Set Color

1970-1981 Camaro 🗥

(Will not fit Firebird)

MS275-13M Fender Braces Machined MS275-13P Fender Braces Polished Fender Braces Color MS275-13XX

MS275-14M Insert Set Machined MS275-14P Insert Set Polished MS275-14XX Insert Set Color



Billet Adjustable Fender Braces

Machined from billet aluminum. Includes all brackets, rod ends and stainless steel fasteners. Sold in pairs.

1967-1969 Camaro and Firebird

1968-1979 Nova 💩

(Nova and Firebird may require some drilling)

MS275-22M Machined MS275-22P Polished MS275-22XX Specify Color



(will not fit Firebird)

MS275-24M Machined MS275-24P Polished MS275-24XX Specify Color



Stainless Steel Fender Braces

OEM style, direct replacement. Sold in pairs.

1967-1969 Camaro and Firebird 1968-1979 Nova 🗥

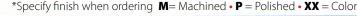
(Nova and Firebird may require some drilling) MS291-04P Polished

MS291-04XX Specify Color

1970-1981 Camaro 🗥

(Nova and Firebird may require some drilling) MS291-05P Polished

MS291-05XX Specify Color





1967 Camaro RS Billet Grille & Headlight Covers

Yes, we machined a billet grille for the 1967 Camaro RS at an affordable price. Our three-piece grille assembly consists of two grille pieces and a center cover plate. The cover plate is available with an RS logo, SS logo or with a plain finish (specify when ordering). Billet headlight covers (sold separately) are also available and are the perfect complement. The headlight covers are sold in pairs and can also be used in conjunction with your stock plastic grille. Available in various finishes. Factory steel trim not included.





Sold in pairs

MS275-50XX Specify Color





Installed in the factory grill filler (not included)

1970-1973 Camaro RS Billet Grille 🗥

Our three-piece grille assembly is precision CNC machined from billet aluminum and consists of two grille pieces and a center cover plate. The grille includes an aluminum mesh insert and bolts into the stock mounting points with no drilling necessary. Available in various finishes. Factory steel trim not included.

MS275-52XX Specify Color





1967-1968 Camaro Valance Air Vents 🗥

Fill the air inlet holes on your Camaro with a set of our billet air vents. Easy mounting with no drilling. Comes with stainless steel fasteners.

NOTE: An alternate method of actuating the hood latch must be added on RS models only as the air vents interfere with access to the hood latch lever. Sold in pairs and available in a variety of finishes.

MS275-53M Machined MS275-53P Polished MS275-53XX Specify Color

*Specify color when ordering: P=Bright Polished M=Raw Machined BA=Gloss Black Anodized

BK=Gloss Black CA=Clear Anodized CL=Protective Clear Coat MB=Matte Black B=Blue R=Red W=White CK=Cerakote

Extinguishers and Brackets

The unique construction and function of Eddie Motorsports fire extinguisher brackets is unsurpassed by others. Over the past 10 years, these brackets have withstood thousands of miles of abuse in high performance boats and have endured flawlessly. The brackets are CNC machined out of 6061-T6 aluminum and are built to allow for mounting in any position. The round mounting cylinder fastens permanently to the extinguisher (sold separately) and is

held into its base with a stainless steel aircraft quick release pin. A swift pull of the pin is all it takes for you and your very cool new fire extinguisher to be ready to save the day. The large brackets work with our 2.5lb. (3" O.D.) extinguishers. The small brackets work with our 1lb. (2 3/4" O.D.) models. The brackets are available in a machined or highly polished finish or in any of our many custom Fusioncoat colors.



Small Brackets A

MSBRK-102M MSBRK-102P MSBRK-102XX Machined Polished Color

Large Brackets A

MSBRK-103M MSBRK-103P MSBRK-103XX Machined Polished Color





MSBRK-106M For 1 3/4" tubing- Machined MSBRK-106P For 1 3/4" tubing-Polished MSBRK-106XX For 1 3/4" tubing-Color

Roll Bar Mount Bracket Large Extinguisher

For 1 3/4" tubing- Machined MSBRK-109M For 1 3/4" tubing- Polished MSBRK-109P MSBRK-109XX For 1 3/4" tubing-Color



Fire Extinguisher

Insure the fire safety of your vehicle with our 1 pound dry chemical fire extinguisher. The extinguisher carries a 2B:C rating, is 2 3/4" in diameter and 10" tall. It comes with a matching red powder coated, stamped steel mounting bracket.

Small 1 lb Extinguishers – 2 ¾" diameter, 10" tall (Dry Chemical 2B:C rated, Clean agent 1B:C)

MSEXT-107 Small 1lb Dry Chemical

*Specify finish when ordering: M=Brushed Satin P=Bright Polished

BA=Gloss Black Anodized **BK**=Gloss Black **CA**=Clear Anodized **CL**=Protective Clear Coat

MB=Matte Black B=Bright Blue R=Bright Red W=White PR=Bright Purple CK=Cerakote



Hood Latches

Eddie Motorsports leaves no stone unturned when it comes to dressing up your car's engine compartment. Our latest piece of custom hardware is our billet Hood Latch assemblies for Chevy muscle cars and trucks. Machined from solid chunks of 6061-T6 aluminum and 304 stainless steel, the latch assembly is a direct replacement for your cheap stock stamped steel pieces. The hood latch kit comes complete with a billet aluminum base plate, pilot bolt and retaining cup and pop-up spring (some applications). Stainless steel fasteners and billet aluminum finishing washers are also included. Available with a raw machined or highly polished finish as well as in a variety of Fusioncoated colors.



1967-81 Camaro/Firebird & 1968-69 Chevelle Hood Latch Assembly

MS276-10XX Specify Color





1964 Chevelle
Hood Latch Assembly
MS276-19XX Specify Color

1965 Chevelle Hood Latch Assembly & MS276-20XX Specify Color



1966 Chevelle Hood Latch Assembly 💩

MS276-21M Machined MS276-21P Polished MS276-21XX Specify Color

1967 Chevelle Hood Latch Assembly 🚲

MS276-15M Machined MS276-15P Polished MS276-15XX Specify Color

1970-72 Chevelle Hood Latch Assembly 🔈

MS276-12M Machined MS276-12P Polished MS276-12XX Specify Color



1967-72 Chevy C10 Truck A MS276-05XX Specify Color

1973-80 Chevy C10 Truck AMS276-06XX Specify Color



1963-64 Nova Hood Latch Assembly 🚲

MS276-16M Machined MS276-16P Polished MS276-16XX Specify Color

1966-67 Nova Hood Latch Assembly 🚲

MS276-17M Machined MS276-17P Polished MS276-17XX Specify Color

1968-74 Nova Hood Latch Assembly 🚲

MS276-18M Machined MS276-18P Polished MS276-18XX Specify Color



1970-72 Monte Carlo Hood Latch AssemblyMS276-13XX Specify Color

WARNING: Cancer and Reproductive Har www.P65Warnings.ca.gov

Billet Aluminum Hood Pins

There's nothing more frightening or potentially more damaging than a hood that's blown loose on your classic car at high speeds. Eddie Motorsports new billet aluminum hood pins will insure that this never happens to your car. The complete assemblies are CNC machined from billet 6061-T6 aluminum and, like all products produced by Eddie Motorsports, they are American made to the strictest manufacturing standards. They are fastened to the hood with four blind #8 studs and come with a billet adjuster nut and flip over pin with integral tether. Our hood pins are available in a raw machined or bright polished finish as well as black or clear anodize. Sold in pairs.





Through Bolt Series 🗥

MS110-44M Machined MS110-44P Polished MS110-44XX Specify Color



Smooth Series 4

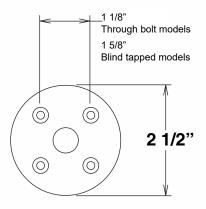
MS110-45M Machined MS110-45P Polished MS110-45XX Specify Color

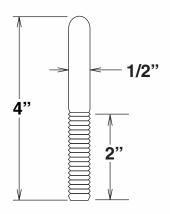


Diamond Highlight Series

These are black anodized and then machined with a diamond pattern for a unique highlighted finish. Sold in pairs

MS110-41CC Black Highlight





*Specify finish when ordering

M= Machined • P = Polished • BA = Gloss Black Anodize • MB = Matte Black Anodize • CA = Clear Anodize

Door Jamb Vents

Eddie Motorsports offers trick replacement parts for even the most inconspicuous items on your car. Such is the case with our billet aluminum door jamb vents. Available in raw machined or highly polished finish as well as a variety of Fusioncoated and anodized colors. Sold in pairs.



1968-1969 Camaro/ Firebird A

Billet door jamb vents aluminum mesh. Sold in pairs.

MS275-25M MS275-25P MS275-25XX



1970-1992 Camaro/ Firebird 🚲

Billet door jamb vents with aluminum mesh. Sold in pairs.

MS275-27M MS275-27P MS275-27XX



1969 Chevelle & Other GM A **Bodies**

Billet door jamb vents with aluminum mesh. Sold in pairs.

MS275-28M MS275-28P MS275-28XX



1970-1981 Chevelle/ Camaro/Monte Carlo/ Grand Prix & All A Bodies 🗥

Billet door jamb vents with aluminum mesh. Sold in pairs.

MS275-27M MS275-27P MS275-27XX



1971-1972 Chevy Truck 💩

Billet door jamb vents with aluminum mesh. One vent only.

MS275-29M MS275-29P MS275-29XX



1970-1973 Mustang 🗥

Billet door iamb vents with aluminum mesh. Sold in pairs.

MS275-55M MS275-55P MS275-55XX

PHONE ORDERS: 1-888-813-1293



1968-1972 Chevelle/El Camino/Monte Carlo/GTO Cowl Vents A

Billet aluminum cowl vents designed to replace the stock plastic covers. Includes aluminum mesh insert, mounting brackets, and stainless steel fasteners. NOT available with machined finish.

MS275-30P Polished MS275-30XX Color



1970-1973 Mustang Cowl Vents 🗥

Billet aluminum cowl vents designed to replace the stock plastic covers. Includes aluminum mesh insert, mounting brackets, and stainless steel fasteners. NOT available with machined finish.

MS275-66P Polished MS275-66XX Color



1971-1973 Mustang 🚵

These hood vents are CNC machined with a honeycomb pattern and are sold in pairs.

MS275-58M MS275-58P MS275-58XX



1971-1973 Mustang 🚲

These billet hood vents are CNC machined with an open honeycomb pattern. Sold in pairs.

MS275-57M MS275-57P MS275-57XX



 \mathbf{M} = Machined \bullet \mathbf{P} = Polished \bullet \mathbf{XX} = Color










Billet Aluminum One-Piece Taillight Kits 1967-1972 Chevy C-10 Truck 💩

Eddie Motorsports has designed a custom billet aluminum tail light assembly for Chevy C-10 1967-1972 trucks. These kits include precision CNC machined 6061-T6 aluminum bezels, LED tail lights, and a heavy duty LED flasher. (Does not include backup light). The kits are available in a customizable sequential operation. The sequential feature is controlled by an integrated selector switch. You have the option of having the taillights sequentially flash from inside out, outside in or simultaneously. The sequential lights also include a Brake Attention mode which, when engaged, rapidly flashes the stop light for an instance to gain the attention of motorists following your vehicle. The tail light kits are sold as a pair. Bezels are available in seven custom finishes.

MS275-89M Machined MS275-89P Polished MS275-89XX Specify Color

Billet Aluminum Taillight Kits 1967-1972 Chevy C-10 Truck

The newest addition to Eddie Motorsport's Chevy C-10 custom billet parts is our Billet aluminum taillight assembly for 1967-1972 trucks. These kits include precision CNC machined 6061T6 aluminum bezels, LED taillights, backup light lenses and a heavy duty LED flasher. The kits are available in



two versions-standard or customizable sequential operation. The sequential feature is controlled by an integrated selector switch. You have the option of having the taillights sequentially flash from inside out, outside in or simultaneously. The sequential lights also include a Brake Attention mode which, when engaged, rapidly flashes the stop light for an instance to gain the attention of motorists following your vehicle. The taillight kits are sold as a pair. Bezels are available in seven custom finishes.



ORDER ONLINE 24/7 WWW.EDDIEMOTORSPORTS.COM

Taillight Assembly with standard LED lights 🗥

MS275-85M MS275-85P MS275-85XX Machined Polished Specify Color



Taillight Assembly with sequential LED lights 🗥

MS275-86M MS275-86P MS275-86XX

Machined Polished Specify Color

*Specify color when ordering: P=Bright Polished M=Raw Machined BA=Gloss Black Anodized BK=Gloss Black CA=Clear Anodized CL=Protective Clear Coat MB=Matte Black B=Blue R=Red W=White CK=Cerakote




Squarebody Door Panel Mesh & Billet Inserts 🗥

Customize with our billet and mesh inserts. Available in Raw, Black, Red, Blue, White, Cerekote custom finishes. Sold as top and bottom sets

MS720-31XX Mesh Inserts -Specify Color MS720-32XX Billet Inserts -Specify Color











81-87 Squarebody Inner Engine Bay Panels 🗥

Available in Raw, Black, Red, Blue, White, Cerekote custom finishes.

MS240-10XX Specify Color

PHONE ORDERS: 1-888-813-1293

1967-1972

EDDIE MOTORSPORTS



Billet Aluminum 67-72 & 73-80 Chevy C-10 Hood Latch assembley

We leave no stone unturned when it comes to dressing up your truck's engine compartment. These hood latches are machined from solid chunks of 6061-T6 billet aluminum. They are direct replacements for your stock stamped steel pieces. MS279-05 comes with the 304 stainless steel pilot bolt. MS265-06 plate is for C-10 with inside hood release and requires factory hood latch catch ring. They are available in seven custom finishes.





1973-1980 Hood Latch 🚲

MS276-06XX Specify Color

Billet Aluminum Sill Plates 1967-1972 Chevy C-10 Truck

Our 1967-72 Chevy C10/C20 truck billet aluminum door sill plates are both high strength quality and easy to install. We didn't take any short cuts in manufacturing our billet aluminum sill plates. They are completely machined out of a solid

piece of 6061-T6 aluminum to provide a secure and long-lasting part. We didn't quickly machine or bend a thin sheet to produce our plates. With our precision machining, you get a part that perfectly fits every time. These sill plates are designed as a direct bolt-on to update the standard stamped factory plates. Sold in pairs.



MS275-94M MS275-94P MS275-94XX

Machined Polished Specify Color



Billet Aluminum Marker Light Bezels 1967-1972 Chevy C-10 Truck 🗥

Precision CNC machined bezels. Sold in pairs and available in seven custom finishes.

MS275-87M

Specify Color

Marker light kits. Includes bezels, amber LED lights, and heavy duty LED flasher. Sold in pairs.

MS275-87AXX

Specify Color

Marker light kits. Includes bezels, red LED lights, and heavy duty LED flasher. Sold in pairs.

MS275-87RXX

Specify Color



Mirror Adapter Plate 79-84 Chevy & GMC Trucks 🗥

Precision CNC machined from billet aluminum, these adapter plates fasten to the mounting holes of the large stock three bolt GM mirrors. They are blind hole tapped and mounted with studs (included). The plates are also drilled and tapped to accept the small 1973-87 GM mirrors (sold separately). Available in seven custom finishes. Stainless steel fasteners and gaskets are included. Sold in pairs

MS274-50XX Specify Color



This simple but convenient part covers the filler neck hole on the cab when relocating the gas tank. The kit includes a mounting bracket and stainless steel fasteners. No drilling is required. The covers are precision CNC machined from 6061T6 aluminum available in seven custom finishes

Smooth Finish 💩

MS265-55XX

Specify Color

Ball Milled Finish 🗥

MS265-56XX

Specify Color









1973-1986 Chevy/GMC Trucks 1973-1991 Jimmy/Blazers 🛦

Requires the use of the stock door handle latching mechanism.

MS277-80 Smooth Style MS277-81 Recessed Style MS277-82 Ball Milled Style

MS277-82HL Ball Milled Highlight Style

MS277-83 Lightning Style

MS277-84 Diamond Hatch Cut Style





*Specify color when ordering: P=Bright Polished M=Raw Machined BA=Gloss Black Anodized

BK=Gloss Black **CA**=Clear Anodized **CL**=Protective Clear Coat **MB**=Matte Black **B**=Blue **R**=Red **W**=White **CH**=Chrome **CK**=Cerakote



Billet Aluminum Door Handles

At Eddie Motorsports, we specialize in building high quality billet parts that "shine" and accent every last piece on your ride. But, we also focus on giving hot rodders the added value of products that surpass the quality and durability of the stock or cheap imported replacement components that are prevalent in the market. Such is the case with our new billet aluminum Door Handles. Machined from solid chunks of 6061-T6 aluminum, these one piece handles are a direct replacement for the stock pot metal parts. Available in five styles; original smooth, ball milled, lightning, diamond hatch cut or accent. The handles are now available chrome plated or can be purchased with a brushed satin or bright polished finish as well as a variety of Fusioncoat and anodized colors (specify when ordering) and our highlight finish- black anodized with machined highlights. The handles are sold in pairs, **include gaskets, and all necessary stainless steel fasteners.



*Specify color when ordering: **P**=Bright Polished **M**=Raw Machined **BA**=Gloss Black Anodized **BK**=Gloss Black **CA**=Clear Anodized **CL**=Protective Clear Coat **MB**=Matte Black **B**=Blue **R**=Red **W**=White **CH**=Chrome **CK**=Cerakote

Interior Door Handles

Eddie Motorsport's new line of Billet Aluminum Door Handles and Window Cranks are both beautiful and functional. With a thicker configuration, our handles have a more solid feel than the "petite" street rod style handles that are currently available. All of the handles feature a base that is 2" to cover the upholstery cutouts from most existing OEM handles. The Eddie Motorsports Billet Aluminum Door Handles & Window Cranks feature a heavy duty aluminum 16 spline insert that is compatible with GM and Ford applications and prevents wearing out and stripping, a common occurrence with original and imported pot petal handles. The billet handles are available in four distinct styles and in a variety of custom finishes including chrome plating. Specify finish when ordering. Handles are sold in pairs.









Lightning Style, Matte Black Finish **Door Handle**

5 ¾"Long Smooth Style 4

MS277-40M Machined MS277-40P Polished MS277-40XX Specify Color

Ball Milled 🗥

MS277-41M Machined MS277-41P Polished MS277-41XX Specify Color

Diamond Hatch Cut

MS277-42M Machined MS277-42P Polished MS277-42XX Specify Color

Lightning 🚲

MS277-43M Machined MS277-43P Polished MS277-43XX Specify Color

Window Crank

5 1/4" Long

Smooth Style

MS277-50M Machined MS277-50P Polished MS277-50XX Specify Color

Ball Milled A

MS277-51M Machined MS277-51P Polished MS277-51XX Specify Color

Diamond Hatch Cut 🗥

MS277-52M Machined MS277-52P Polished MS277-52XX Specify Color

Lightning Style, Gloss Black Finish

Window Crank Handle

Window Crank Handle

Window Crank Handle

Window Crank Handle

Ball Mill Style, Clear Anodized Finish

Diamond Style, Clear Anodized Finish

Smooth Style, Polished Finish

Lightning

MS277-53M Machined MS277-53P Polished MS277-53XX Specify Color

PHONE ORDERS: 1-888-813-1293



Machined MS277-49P Polished Specify Color MS277-49XX



*Specify color when ordering: P=Bright Polished M=Raw Machined BA=Gloss Black Anodized

BK=Gloss Black CA=Clear Anodized CL=Protective Clear Coat MB=Matte Black B=Blue R=Red W=White CH=Chrome CK=Cerakote



Vent Window Crank Smooth Style, Polished/Clear Coat

Billet Aluminum Vent Window Crank Handles

These window cranks are both beautiful and functional. With a thicker configuration, their handles have a more solid feel than the "petite" street rod-style cranks that are currently available. Our window cranks are 5 ¼ inches long and include a billet knob. They feature a base that has a 2 inch diameter to cover the upholstery cutouts from most existing OEM cranks. Our window cranks feature heavy-duty brass 16-spline inserts that are compatible with both GM and Ford applications. The inserts prevent wearing out and stripping, a common occurrence with OE and imported pot metal cranks. Window cranks are sold in pairs and are available in a variety of custom finishes.





Vent Window Crank Diamond Style, Polished/Clear Coat

Vent Window Crank Ball Milled Style, Polished/Clear Coat







Machined

Specify Color

Polished

Vent Window Crank Lightning Style, Machined

Vent Window Crank
Lightning Style, Black Anodized



Vent Window Crank

3 ¾" Long

Smooth Style 🗥

MS277-60M MS277-60P MS277-60XX

Ball Milled 🗥

MS277-61M MS277-61P MS277-61XX

Machined

Polished Specify Color

Diamond Hatch Cut 🗥

MS277-62M Machined MS277-62P Polished MS277-62XX Specify Color

Lightning 🗥

MS277-63M MS277-63P MS277-63XX

Machined Polished Specify Color




Vent Window Crank Kinetic Style, Polished/Clear Coat



MS277-69M MS277-69P

MS277-69P MS277-69XX Machined Polished Specify Color



Kinetic Style, Black Anodized



1967-1968 Mustang Billet Door Handles 🗥

Billet Exterior door handle for the 1967-1968 Mustang. Features include precision machined T-6061 billet with a new modern shape and available in five different styles. Sold in pairs.

MS277-35XX Recessed Style Smooth Style MS277-36XX MS277-37XX Ball Milled Style Diamond Hatch Cut Style MS277-38XX

MS277-39XX Lightning Style







1979-1993 Mustang Billet Door Handles 🗥 🔺

Billet Exterior door handle for the 1979-1993 Fox Body Mustang. Features include precision machined T-6061 billet with a new modern shape with a recessed area within the pull handle. Also compatible with 86-90 Bronco II, 83-92 Ranger, 81-90 Escort, 83-88 T-Bird, 84-87 Tempo, 81-87 Mercury Lynx, 84-87 Mercury Topaz, and 83-88 Cougar. Comes with all necessary installation hardware. Sold in pairs.

MS278-10XX Specify Finish

*Specify color when ordering: P=Bright Polished M=Raw Machined BA=Gloss Black Anodized BK=Gloss Black CA=Clear Anodized CL=Protective Clear Coat MB=Matte Black B=Blue R=Red W=White CK=Cerakote





1964-1966 Mustang Billet Taillight Bezels

Our Mustang taillight bezels are CNC machined from billet aluminum in the USA. Do not confuse these with cheap imported bezels that are prevalent in the market. Our bezels are a direct replacement part that will work with your stock lenses (not included) or LED lights (see page 104). Sold in pairs.

Smooth Style 🗥

MS275-81M Machined MS275-81P Polished MS275-81XX Specify Color



71-73 Mustang Billet Side Marker Bezels 🚵

These aluminum side marker light bezels are another great addition to your custom Mustang. Versions available for front and rear and offered in a variety of finishes. Sold in pairs.

MS275-62XX Font / Specify Finish MS275-61XX Rear / Specify Finish

71-73 Mustang Billet Door Sill Plates 🔈

All billet CNC machined replacement door sill plates. Sold in pairs.

MS275-56M Machined MS275-56P Polished MS275-56XX Specify Color





1964-1966 Mustang LED Billet Taillight Bezels

Our Slim Line Series is a redesigned Mustang taillight bezels are CNC machined from billet aluminum in the USA. Do not confuse these with cheap imported bezels that are prevalent in the market. Our bezels come complete with LED lights. Sold in pairs.

MS275-80XX Specify Finish 🗥



1971-1973 Mustang Billet Taillight Bezels

Like our '65-'66 bezels, these CNC machined taillight bezels are just the right touch for your custom Mustang. They are

a direct replacement part that will work with your stock lenses (not included). They are available in a variety of finishes and are sold in pairs.

MS275-60 Specify Finish



1964-1966 Ford Mustang Fuel Panel 💩

All billet CNC machined replacement panel.

MS275-83XX Specify Finish



1971-1973 Ford Mustang Fuel Panel 💩

All billet CNC machined replacement panel.

MS275-63XX Specify Finish

MS220-01PR

MS220-01M









1965-1966 Mustang Billet Aluminum Gauge Panel 🗥

Our gauge panels are a great way to adapt aftermarket gauges (sold separately) to your Mustang. Precision CNC machined from a solid chunk of billet aluminum, the panels are a direct replacement for your stock plastic dash. The panels have a separate aluminum insert for multiple finish options and they include high beam and turn signal LED's as well as provisions for two 3-3/8" and four 2-1/6" gauges. You can also purchase your billet gauge panel in a kit that includes a full set of Eddie Motorsports Elite Gauges-call us for pricing.

Machined bezel/Satin insert MS220-01M MS220-01PM Polished bezel/Satin Insert

Polished bezel/Black "Camera Case" insert MS220-01PB

MS220-01XX Colored bezel/Colored insert



4 1965-1966 Mustang **One Gage Digital Gauge Panal**

Our FiTech gauge panel is a great way to adapt an aftermarket FiTech gauge (sold separately) to your Mustang. Precision CNC machined from a solid chunk of billet aluminum, the panel is a direct replacement for your stock plastic dash. Available in multiple finish options.

> MS220-02XX Specify Finish

Nova Radio Panels 🗥

Whether you want to dress up your radio or remove it altogether, these precision CNC-machined billet aluminum panels will do the trick. Available for 62-67 Novas, the panels are a simple bolt in piece and

available in nine custom finishes including factory matching silver and black with a polished pin stripe (specify when ordering). Mounting hardware included.

MS500-01XX 62-65 Radio Dress-up Panel 62-65 Radio Delete/3 Gauge Panel MS500-02XX 66-67 Radio Dress-up Panel MS500-03XX 66-67 Radio Delete/3 Gauge Panel MS500-04XX MS500-05XX 66-67 Radio Delete/Blank Panel



1962-65 Nova Panels









PHONE ORDERS: 1-888-813-1293



Nova Glove Box Door Cover 🔈

Dress-up the glove box in your 1967 Nova with one of these precision CNC-machined billet aluminum panels. Available in nine custom finishes including factory matching silver and black with a polished pin stripe (specify when ordering). Attaches with two sided tape (included).

Glove Box Insert MS500-06XX

*Specify color when ordering: P=Bright Polished M=Raw Machined BA=Gloss Black Anodized BK=Gloss Black CA=Clear Anodized CL=Protective Clear Coat MB=Matte Black B=Blue R=Red W=White HL=Highlight CK=Cerakote

Eddie Motorsports Elite Instruments

Our line of affordable analog performance gauges. Sold in five or six gauge kits that include everything you need to upgrade the gauges in your Hot Rod. All gauge kits include an ultra-reliable and easy to connect 120 mph GPS speedometer and receiver. Six gauge kits include a 7000 RPM tachometer. With six styles to choose from, the gauges feature scratch resistant domed glass lens with water seal, UV resistant coating on the gauge pointer and dial, perimeter lit dials for excellent night visibility, corrosion resistant stainless steel bezels, and brass terminal connectors. The Tach and Speedo are 3 3/8", small gauges are 2 1/16". Assembled in the USA. **Gauge sets come standard with a Five Year Warranty**



Vintage Black Elite Series Gauges

(Black Face, Silver Rim) 🗥 🔺

Five Gauge Kits

MSEI-701VB Kit with Universal Fuel gauge
MSEI-703VB Kit with Chevy Fuel gauge
MSEI-705VB Kit with Ford Fuel gauge

Six Gauge Kits MSEI-700VB MSEI-702VB

MSEI-704VB

Kit with Universal Fuel gauge

Kit with Universal Fuel gauge Kit with Chevy Fuel gauge Kit with Ford Fuel gauge

Five Gauge kits include:

▶ 120 MPH GPS Speedometer, displays direction, total odometer and two trip odometers. Functions with any transmission or rear end gears; No need to change Speedometer gears or re-calibrate

- your gauge!Ultra-fast and accurate GPS Receiver;updates 10 times per second
- ▶ Fuel Gauge (Universal 33-240 ohm, Ford 73-10 ohm, or Chevy 0-90 ohm applications available)
- Float Style Fuel Level Sender (Universal applications only)
- ▶ Water Temperature Gauge with Sender
- ▶ Oil Pressure Gauge with Sender
- Voltmeter
- Momentary push button trip meter reset switch

ORDER ONLINE 24/7 WWW.EDDIEMOTORSPORTS.COM

Six Gauge kits include:

Everything in Five Gauge Kit plus

> 7000 RPM Tachometer

Vintage White Elite Series Gauges

(White Face, Silver Rim) 🗥 🕨

Five Gauge Kits

MSEI-701VW Kit with Universal Fuel gauge MSEI-703VW Kit with Chevy Fuel gauge MSEI-705VW Kit with Ford Fuel gauge

Six Gauge Kits

MSEI-700VW Kit with Universal Fuel gauge
MSEI-702VW Kit with Chevy Fuel gauge
MSEI-704VW Kit with Ford Fuel gauge

Black Elite Series Gauges

(Black Face, Silver Rim) 🗥 🕨

Five Gauge Kits

MSEI-701BK Kit with Universal Fuel gauge
MSEI-703BK Kit with Chevy Fuel gauge
MSEI-705BK Kit with Ford Fuel gauge

Six Gauge Kits

MSEI-700BK Kit with Universal Fuel gauge
MSEI-702BK Kit with Chevy Fuel gauge
MSEI-704BK Kit with Ford Fuel gauge

Gold Platinum Elite Series Gauges

(Platinum Face with Gold Highlights, Silver Rim) 🗥

Five Gauge Kits

MSEI-701GP Kit with Universal Fuel gauge
MSEI-703GP Kit with Chevy Fuel gauge
MSEI-705GP Kit with Ford Fuel gauge

Six Gauge Kits

MSEI-700GP Kit with Universal Fuel gauge
MSEI-702GP Kit with Chevy Fuel gauge
MSEI-704GP Kit with Ford Fuel gauge

Platinum Elite Series Gauges

(Platinum Face, Silver Rim) 🗥 🕨

Five Gauge Kits

MSEI-701PL Kit with Universal Fuel gauge
MSEI-703PL Kit with Chevy Fuel gauge
MSEI-705PL Kit with Ford Fuel gauge

Six Gauge Kits

MSEI-700PL Kit with Universal Fuel gauge
MSEI-702PL Kit with Chevy Fuel gauge
MSEI-704PL Kit with Ford Fuel gauge

White Elite Series Gauges

(White Face, Silver Rim) 🗥 🕨

Five Gauge Kits

MSEI-701W Kit with Universal Fuel gauge
MSEI-703W Kit with Chevy Fuel gauge
MSEI-705W Kit with Ford Fuel gauge

Six Gauge Kits

MSEI-700W Kit with Universal Fuel gauge
MSEI-702W Kit with Chevy Fuel gauge
MSEI-704W Kit with Ford Fuel gauge













13 1/2" & 15" Billet Steering Wheels One of the first things when buying a steering wheel is choosing the size (diameter) you need. Here we have our 13 1/2" and 15" steering wheels side by side showing the visual dif-

> ference between the two available sizes. The 13-1/2" (340 mm) as well as the 15" (380 mm) steering wheels have a 9 x 3.75"

mounting bolt pattern. Wheels are available in a synthetic leather half-wrap, a sport synthetic leather half-wrap or a full-wrap grip in your choice of an Automotive grade

Leather or a Alcantara Suede.



15"Wheel

13 1/2" & 15" Steering Wheel Grip Options

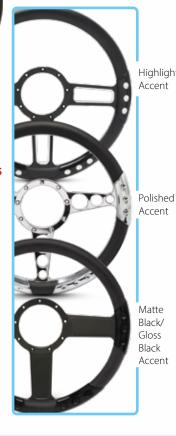
1" Grip

♦ Standard Series (Half-Wrap) Our standard series

style wheel grips are a halp-wrap design. Half billet aluminum, half synthetic leather grip. Availiable in six differnt grip colors.



Our sport series style wheel grips are a halfwrap design with 3 different billet aluminum accents. Availiable in six different grip colors.



Highlight

Our highlight sport series wheel has a black anodized finish with machined accented spokes and billet grip accents with your choice of grip color. Available for all highlight models only.

Highlight Sport Series





*Available in six different grip colors: Tan, White, Red, Grey, Wood, and Black.











1-1/4" Grip **Full Wrap Series - Leather or Alacantara Suede**

- •Thick grip for comfort and performance
- Stitched from 100% Automotive grade genuine leather or Alacantara Suede
- Made in USA
- · Made to order
- · Available for all Eddie Motorsport models





◆ Classic 4 Spoke 13-1/2" ▲

MS140-85XX Specify Color MS139-85XX Specify Color Sport Specify

Color

MS138-85XX Full Wrap Leather

Specify Color

MS137-85XX Full Wrap Suede Specify Color

Available Spoke Finishes:

*Specify color when ordering: P=Bright
Polished BA=Gloss Black Anodized BK=Gloss
Black CA=Clear Anodized CL=Protective
Clear Coat MB=Matte Black R=Bright Red
B=Bright Blue W=Gloss White CK=Cerakote

Series -Leather

Full Wrap Series -Suede

Racer 13-1/2" ▲ →

MS140-50XX Specify Color Sport Specify Color MS139-50XX MS138-50XX Full Wrap Leather

Specify Color

Full Wrap Suede MS137-50XX

Specify Color

Racer 15" 🗥

MS140-30XX Specify Color





Classic 13-1/2" ▲ >

MS140-55XX Specify Color MS139-55XX Sport Specify Color MS138-55XX Full Wrap Leather Specify Color MS137-55XX Full Wrap Suede

Specify Color

Classic 15" A

MS140-35XX Specify Color









MS140-52XX Specify Color MS140-52HL Highlight MS139-52XX Sport Specify Color MS139-52HL Sport Highlight MS138-52XX Full Wrap Leather Specify Color MS137-52XX Full Wrap Suede

Specify Color

SS 15" A

MS140-32XX MS140-32HL

Specify Color Highlight



SS Sport Series Half Wrap-Highlight

√ Launch 13-1/2" ▲

MS140-54XX Specify Color MS140-54HL Highlight Sport Color MS139-54XX MS139-54HL Sport Highlight MS138-54XX Full Wrap Leather Specify Color Full Wrap Suede MS137-54XX Specify Color

Launch 15" 🗥

MS140-34XX Specify Color MS140-34HL Highlight

Available Spoke Finishes:

*Specify color when ordering: **P**=Bright Polished **BA**=Gloss Black Anodized **BK**=Gloss Black **CA**=Clear Anodized **CL**=Protective Clear Coat MB=Matte Black R=Bright Red **B**=Bright Blue **W**=Gloss White **CK**=Cerakote **HL**=Highlight



∢Reaper 13-1/2" ▲

MS140-60XX Specify Color MS139-60XX Sport Specify Color MS138-60XX Full Wrap Leather Specify Color MS137-60FSXX Full Wrap Suede

Specify Color

Raptor 15" 🗥 MS140-33XX

Specify Color

Linear 13-1/2" ▲ →

MS140-58XX Specify Color MS140-58HL Highlight MS139-58XX Sport Color Sport Highlight MS139-58HL Full Wrap Leather MS138-58XX Specify Color MS137-58XX Full Wrap Suede Specify Color

Linear 15"

MS140-38XX Specify Color MS140-38HL Highlight



Full Wrap Series Highlight -Leather




MS140-61XX Specify Color MS139-61XX Sport Specify Color Full Wrap Leather Specify Color MS138-61XX MS137-61XX Full Wrap Suede Specify Color

Raptor 15" 🗥

MS140-36XX Specify Color





Full Wrap Series-Suede

⁴ G3 13-1/2 💩

MS140-59XX MS138-59XX

MS137-59XX

G3 15" 🗥

MS140-39XX

Specify Color Specify Color

Specify Color

Full Wrap Leather SpecifyColor

Full Wrap Suede

Steering Wheel Adapters



Steering Adapters with G3 Horn Cover 💩

MS141-59M Machined MS141-59P Polished MS141-59XX Specify Color

Horn Cover Assembly Only 🗥

MS141-58M Machined MS141-58P Polished MS141-58XX Specify Color



GM Steering Wheel Adapters

These billet aluminum adapters are available for specific GM, Ford, and Mopar splined steering columns and industry standard nine-bolt steering wheels. Eddie Motorsports billet adapters are offered individually (without screws) or in a kit with horn cap and screws. With a functional horn kit, the adapters are 2-1/2 tall. Our horn covers are available in two distinct styles, our standard cover and our full horn cover (hides the steering wheel mounting fasteners). GM, Ford and Mopar adapters with or without horn covers are available. Horn covers are also available separately. Specify finish when ordering. NOTE: Will not fit applications with telescoping steering column.



Steering Adapters with Standard Horn Cover 🗥 📤

Fit 1967-1994 GM splined steering columns

MS141-51M Machined MS141-51P Polished MS141-51XX Specify Color

Horn Cover Assembly Only 💩

MS141-53M MS141-53P MS141-53XX Machined Polished Specify Color

Horn Cover Assembly Only 🚲

Machined

Specify Color

Polished

MS141-52M

MS141-52P

MS141-52XX







Fit 1967-1994 GM steering colomns. Stealth look that hides your mounting bolts!

MS141-54P

Machined MS141-54M Polished MS141-54XX Specify Color



MS141-68P



MS141-67P



These billet aluminum adapters fit Ford and Mopar splined steering columns and industry standard nine-bolt steering. Specify finish when ordering.

Ford Steering Adapter 🗥

Steering hub for 64-70 Ford Mustang, 66-77 Bronco, and 48-79 F-100 steering columns. Polished

MS141-68P MS141-68XX Specify Color

Mopar Steering Adapter 🗥

Steering hub for Mopar 61-69 steering columns.

MS141-67P Polished MS141-67XX Specify Color



Billet Pedal Covers

Our billet pedal covers are 3D CNC machined from a solid piece of aluminum to fit the curve of your pedals to perfection. Kits are available for many popular Chevy muscle car applications in stick shift and automatic transmission configurations. Billet Pedal Covers fit 1967-92 Camaro, 1968-77 Chevelle/El Camino, 1970-77 Monte Carlo, 1968-74 Nova





Clear Anodized





▲ Black Anodized





Manual Trans Pedal Covers

Covers are offered for accelerator, brake, clutch, and emergency brake. Available with a raw machined finish or black or clear anodized.

MS275-91M Machined MS275-91CA Clear Anodized MS275-91MB Black Anodized

Automatic Trans Pedal Covers


Covers are offered for accelerator, brake, and emergency brake. Available with a raw machined finish or black or clear anodized.

PHONE ORDERS: 1-888-813-1293

MS275-90M Machined MS275-90CA Clear Anodized Black Anodized MS275-90MB

Tremec Shifters

Four new styles to choose from for your Tremec and T-5 transmissions. Precision CNC machined from 6061-T6 aluminum. The shifters are 10 1/2" tall with a 12 x 1.7mm thread. Available in a bright polished finish as well as a variety of Fusioncoated and anodized finishes.





Billet Shift Knob

Machined from billet aluminum, our polished and satin finished knobs are available with a plain top or engraved with a 5 or 6 speed Tremec shift pattern. Colored knobs can also be laser etched with any pattern or logo. The shift knobs have a 12 x 1.7mm thread.

Satin

Polished

Plain Shift Knob 💩

MS110-50M Satin MS110-50P Polished MS110-50XX Color

5 Speed 🗥 **Shift Knob**

MS110-51M MS110-51P MS110-51XX Color

6 Speed 🔷 Shift Knob

MS110-52M Satin MS110-52P Polished Color MS110-52XX

*Specify color when ordering: P=Bright Polished M=Raw Machined BA=Gloss Black Anodized **BK**=Gloss Black **CA**=Clear Anodized **CL**=Protective Clear Coat **MB**=Matte Black **B**=Blue **R**=Red **W**=White **CK**=Cerakote

Billet Aluminum Shifter Bezels

Our newest interior dress up product. Available in three styles, the bezels come with a unique aluminum back up/ mount plate that makes installation of the boot to the bezel simple and easy. The bezels are available with or without a black Naugahyde boot. Machined from ½" thick billet aluminum, the bezels are 5 ¼" wide and 6 ¾" long and install with eight #10 screws (included). Available in a variety of finishes.

Shift Bezel 🗥 and Mount Plate only

MS110-64 Smooth MS110-65 **Ball Milled** MS110-66 Contoured

Shift Bezel Kit 🗥 with Mount Plate & Boot

MS110-67 Smooth MS110-68 **Ball Milled** MS110-69 Contoured





Billet Clutch Reservoir

Eddie Motorsports' new billet aluminum clutch reservoir is manufactured from 6061-T6 aluminum. The reservoir includes a billet aluminum bracket for easy mounting on your car's firewall or other easy-to-access locations. The bracket is 3 1/2" long with provisions for two 1/4" socket cap screws for mounting. The 2" round reservoir is 3 1/2" tall and has a 4 oz capacity. The outlet is tapped 1/8" NPT and comes with an aluminum 5/16" barbed fitting. The clutch reservoir is available in a raw machined or bright polished finish as well as black and clear anodized.

MS110-70M Machined MS110-70P Polished MS110-70BA Black Anodized MS110-70CA Clear Anodized





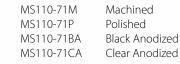




Billet Clutch Reservoir / Master Cylinder Mount Kit 🚵

An easy way to fasten your Eddie Motorsports Clutch Reservoir to your Wilwood master cylinder (with 3 3/8" center to center location of plugs). No cutting or drilling required! The kit comes complete with a billet aluminum bracket, aluminum plugs and washers, and stainless steel fasteners. Available in a raw machined or bright polished finish as well as

black and clear anodized.



*Specify color when ordering: P=Bright Polished M=Raw Machined BA=Gloss Black Anodized BK=Gloss Black CA=Clear Anodized CL=Protective Clear Coat MB=Matte Black B=Blue R=Red W=White CK=Cerakote

Billet Aluminum Drink Holders

These high quality drink holders are CNC machined from a solid piece of aluminum. They are available in a variety of sizes and finishes.



Large Billet Drink Holders

These are unique in that they have a 3/4" deep step in the bottom to accommodate both large and small drinks. Dimensions: Cutout-3 ¾" Flange-4 ½" Depth-3 ½" (includes 3/4" for length of step).

MS281-42M Machined MS281-42P Polished MS281-42XX Specify Color



Medium Billet Drink Holders

Dimensions: Cut-out-3 ¾" Flange-4 ¼" Depth-2 13/6"

MS281-43M Machined MS281-43P Polished MS281-43 XX Specify Color



Small Billet Drink Holders

Dimensions: Cut-out-3" Flange-3 ½" Depth-2 %"

MS281-45M Machined MS281-45P Polished MS281-45 XX Specify Color



Short Small Billet Drink Holders

Short design for use with limited space. Dimensions: Cut-out-3" Flange-3 ½" Depth-1 ½"

MS281-44M Machined MS281-44P Polished MS281-44 XX Specify Color



These drink holders are spun aluminum and are an attractive and functional insert for holding a soda can or fountain drink. These are our most affordable drink holders and are available in various sizes and finishes.



Small Spun Aluminum Drink Holders &

Dimensions: Cut-out-3" Flange-3 3/4" Depth-2 7/8"

MS281-39M Machined MS281-39P Polished MS281-39 XX Color

Medium Spun Aluminum Drink Holders A

Dimensions: Cut-out-3 ¾" Flange-4 ¾6" Depth-3"

MS281-32M Machined MS281-32P Polished MS281-32 XX Color

Large Spun Aluminum Drink Holders 🚵

Cut-out-3 ¾" Flange-4 ¾" Depth-2 ¾"

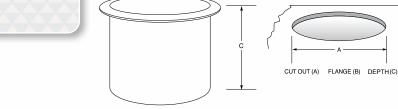
MS281-31M Machined MS281-31P Polished MS281-31 XX Specify Color

Drink Holder Neoprene Inserts



Adhesive back sticks to the bottom of the drink holder to insulate and protect them.

MS281-35 Small MS281-37 Medium MS281-34 Large





LED Cup Holders

Add an appealing soft glow to your cockpit during night time cruising with these LED cup holders.

Manufactured from stainless steel, the cup holders incorporate three LED's and require a 12 volt power source for operation. They also include a rubber insert to prevent rattling and a 1/4" drain hose nipple on the underside. The cup holders are available with red or blue lights and with a bright polished finish or a variety of Fusioncoat colors. Dimensions: Cut-out-3 5/8" Flange- 4 1/4" Depth-3 3/16"











MS281-90XX

Cup holder with red light, Polished Cup holder with red light, Specify color



MS281-91P 🗥

MS281-91XX 🗥

Cup holder with blue light, Polished Cup holder with blue light, Specify color



PHONE ORDERS: 1-888-813-1293

*Specify color when ordering: P=Bright Polished M=Raw Machined BA=Gloss Black Anodized BK=Gloss Black CA=Clear Anodized CL=Protective Clear Coat MB=Matte Black B=Blue R=Red W=White CK=Cerakote

Billet Aluminum Door Lock Knobs

Machined from billet aluminum and available in four styles with various finishes. Knobs with 10-24 threads fit most Chevy and Ford muscle cars. Sold in pairs specify finish when ordering.





Small OEM Style A

has 10-24 threads and fits '64-'66 Chevys

MS274-18 10-24 threads





Large OEM Style 💩

has 10-24 threads and fits '68-up Chevys

MS274-19 10-24 threads





Grooved Style

MS274-13 10-24 threads





Radius Style 💩

MS274-14 10-24 threads

Billet Door Pull 💩

Our new billet aluminum door pull. They measure 4 inches long 1 1/4 inch wide and 1 inch deep. Fastens with two #10 screws. Available with a raw machined or highly polished finish as well as a variety of Fusioncoated and anodized colors.

MS274-10P Polish MS274-10XX

Sold Individually



Courtesy Lights A

Ideal for lighting up interior areas. LED bulbs are now available to upgrade the lights, available in soft white, bright white and blue (order separately). Add a custom billet bezel to match your interior trim (sold separately). Lights measure 4" X 2".

MSSD-200 Light (only) Billet Bezel (only) MSSD-201

LED Bulb Only Soft White (pair) MSSD-205W LED Bulb Only Bright White (pair) MSSD-205P MSSD-205B LED Bulb Only Blue (pair)



Our billet aluminum push pull knobs are a nice addition to your dash. Colored knobs can be laser engraved, works with switches with 10-32 threads.

MS200-11M Machined MS200-11P Polished MS200-11XX Knob Color










*Specify color when ordering: P=Bright Polished M=Raw Machined BA=Gloss Black Anodized

BK=Gloss Black CA=Clear Anodized CL=Protective Clear Coat MB=Matte Black B=Blue R=Red W=White CK=Cerakote



Flush Mount Gas Fill 🗥

Our most popular low profile gas fill, these fills are precision CNC machined out of 6061-T6 billet aluminum. The outer edge features an oversized contoured knurl making for easy removal. They mount with three hidden screws (sold separately), are 3 1/2" in diameter, available vented or non-vented, for use with 1 1/2" or 2" filler hose, and come in a variety of finishes

1 1/2" Gas Fill Vented

MS265-15P Polished MS265-15XX Specify Color

1 1/2" Gas Fill Non-Vented

MS265-16P Polished MS265-16XX Specify Color

2" Gas Fill Vented

MS265-17P Polished MS265-17XX Specify Color

2" Gas Fill Non-Vented

MS265-18P Polished MS265-18XX Specify Color

2" Gas Fill Vented w/Angled Neck

MS265-43P Polished MS265-43XX Specify Color

2" Gas Fill Non-Vented w/Angled Neck

MS265-44P Polished MS265-44XX Specify Color



Flip Tab Gas Fill A

This gas cap has a very low profile and uses a cast stainless steel cap and a CNC machined billet aluminum base. The cap is removed by lifting and twisting the small flip tab. The fills are 3 1/2" diameter, vented, and are available for use with 1 1/2" or 2" filler hose and come in a variety of finishes.

1 1/2" Gas Fill Vented

MS265-33P Polished MS265-33XX Specify Color

2" Gas Fill Vented

MS265-35P Polished MS265-35XX Specify Color

2" Gas Fill Vented w/Angled Neck

MS265-53P Polished MS265-53XX Specify Color



Aluminum Flip Top Gas Fill 🗥

Cast aluminum and available with a polished finish only. The mounting base is 2 ½" x 3 ½". The fills are vented and

available for use with 2" filler hose.

MS265-20 2"Gas Fill



Stainless Steel Flip Top Gas Fill 🗥

These gas fills are cast stainless steel and available with a polished finish only. The mounting base is 3"x 4". The fills are vented and available for use

with 1 1/2" or 2" filler hose.

1 1/2" Gas Fill MS265-23

2" Gas Fill MS265-22



Aircraft Style Gas Fill 🗥

A unique aircraft style fuel fill CNC machined from billet aluminum and ideal for many custom applications. The cap uses a simple cam system for easy removal by lifting and twisting the center tab a quarter of a turn. The fills are 3 3/4" diameter, non-vented, and are available for use with 1 ½" or 2" filler hose and come in a variety of finishes.

1 1/2" Gas Fill Non-Vented

MS265-46P Polished MS265-46XX Specify Color

2" Gas Fill Non-Vented MS265-45P Polished

MS265-45XX Specify Color



Stainless Steel Flush Mount Gas Fill 🗥

These gas fills are cast stainless steel and available with a polished finish only. They are nonvented and available for use with 1 1/2" or 2" filler hose. The mounting base is 3 1/2" on 2" fill and 2-15/16" on the 1 1/2" fill

1 1/2" Gas Fill

MS265-26

2" Gas Fill MS265-25



Gas Fill with Angled Neck 🗥

& Flush Gas Fills 🗥

The eight polished stainless socket cap screws (included) are threaded into the bezel which are 4 5/8" in diameter and 1/4"thick. Gas fill is sold separately.

MS265-74M Machined MS265-74P Polished MS265-74XX Specify Color



Bezel for Flip Tab Gas Fills 🗥

These bezels have a recess for the fills to sit in and are 4" in diameter. Gas fill is sold separately.

Machined MS265-27M MS265-27P Polished MS265-27XX Specify Color





Billet Battery Boxes Race Style for 34 & 78 Optima Batteries 🛦

Our new Race Style Triangular Top design, these boxes fit Optima 34 & 78 series batteries measuring 10"L X 6.8"W X 7.8"H. Mounting fasteners are not included. Available in machined, polished, or Fusioncoated color finish.

MS374-96 Smooth



Billet Battery Boxes Race Style for 1000 /1400/1600 XS Batteries 🚲

Our new Race Style Triangular Top design, these boxes fit XS 1000 / 1400 / 1600 batteries measuring 10 3/16"L X 6 1/2"W X 6 7/8"H. Mounting fasteners are not included. Available in machined, polished, or Fusioncoated color finish.

ORDER ONLINE 24/7 WWW.EDDIEMOTORSPORTS.COM

MS374-98 Smooth



Billet Battery Boxes for D34 & R34 Optima **Batteries**

Finally a battery box that looks as good as an Optima battery performs and ideal for trunk mounting. With polished aluminum hold down studs and stainless screws. Mounting fasteners are not included. Fits Optima D34 & R34 Batteries measuring 10"L X 6.8"W X 7.8"H and available in machined, polished, or Fusioncoated color finish.

MS374-75 **Ball Milled** MS374-75S Smooth



Billet Battery Boxes for D31 Optima Batteries 🗥

This battery box is specifically designed to hold a D31 Optima battery which measures 6 1/4" x 12 1/2". Due to its large size we use four (4) stand offs to hold the battery in place. This box is machined from 3/8" billet aluminum and finished to perfection like the rest of our products. Mounting fasteners are not included. Available in machined, polished, or Fusioncoated color finish.

MS374-79 Ball Milled



Billet Battery Boxes for D51 Optima Batteries

Billet aluminum battery box for the popular Optima D51 battery measuring 4 %" x 9". You can choose from a full cover top or a strap style. Mounting fasteners are not included. Available in machined, polished, or Fusioncoated finish.

Strap Style 💩

MS374-71S Smooth MS374-71 Ball Milled

Full Cover 💩

MS374-73 Ball Milled MS374-73S Smooth




Billet Battery Boxes for 78 Optima Batteries 🛦

Billet aluminum battery box for Optima 78 series batteries measuring 10"L X 6.8'W X 7.8"H. Mounting fasteners are not included. Available with a smooth or ball milled top in brushed satin, polished, Fusioncoat and anodized finish

MS374-95S Smooth Top Ball Milled Top MS374-95

*Specify finish when ordering: \mathbf{M} =Brushed Satin \mathbf{P} =Bright Polished $\mathbf{B}\mathbf{A}$ =Gloss Black Anodized $\mathbf{B}\mathbf{K}$ =Gloss Black $\mathbf{C}\mathbf{A}$ =Clear Anodized CL=Protective Clear Coat MB=Matte Black B=Bright Blue R=Bright Red W=White PR=Bright Purple CK=Cerakote





Billet Battery Box for Odyssey 1200 **a**

Precision CNC machined from billet aluminum. Ideal for trunk mounting of your Odyssey battery. Stainless steel fasteners and billet hold down stanchions are included. Mounting fasteners are not included. Fits Odyssey 1200 batteries measuring 6 5/8"W X 7 7/8"L X 6 5/8"H. Available in brushed satin or bright polished finish as well as a variety of Fusioncoat and anodize colors.

MS374-76M Satin
MS374-76P Polished
MS374-76XX Specify Color



Billet Battery Box for Odyssey 1500 🛦

Precision CNC machined from billet aluminum. Ideal for trunk mounting of your Odyssey battery. Stainless steel fasteners and billet hold down stanchions are included. Mounting fasteners are not included. Fits Odyssey 1500 batteries measuring 6 1/4"W X 10"L X 6 3/4"H. Available in brushed satin or bright polished finish as well as a variety of Fusioncoat and anodize colors.

MS374-86M Satin
MS374-86P Polished
MS374-86XX Specify Color



Billet Battery Box for Odyssey 1700 🛦

Precision CNC machined from billet aluminum. Ideal for trunk mounting of your Odyssey battery. Stainless steel fasteners and billet hold down stanchions are included. Mounting fasteners are not included. Fits Odyssey 1700 batteries measuring 6 5/8"W X 12 7/8"L X 6 3/4"H. Available in brushed satin or bright polished finish as well as a variety of Fusioncoat and anodize colors.

MS374-77M Satin
MS374-77P Polished
MS374-77XX Specify Color



Billet Battery Box for Odyssey 2150 🕸

Precision CNC machined from billet aluminum. Ideal for trunk mounting of your Odyssey battery. Stainless steel fasteners and billet hold down stanchions are included. Mounting fasteners are not included. Fits Odyssey 2150 batteries measuring 6 1/2"W X 12 1/4"L X 8 3/8"H. Available in brushed satin or bright polished finish as well as a variety of Fusioncoat and anodize colors.

MS374-85M Satin
MS374-85P Polished
MS374-85XX Specify Color



Billet Battery Boxes for Standard Batteries 🚲

CNC machined billet aluminum battery boxes for standard group 24 (10 ¾"L x 6 ¾"W) and 27 (12L x 6 ¾"W) batteries, they come complete with stainless steel fasteners and polished aluminum standoffs. Mounting fasteners are not included.

MS374-80 Group 24 MS374-81 Group 27



Billet Battery Box for Odyssey Group 31M 🗥

Precision CNC machined from billet aluminum. Ideal for trunk mounting of your Odyssey battery. Stainless steel fasteners and billet hold down stanchions are included. Mounting fasteners are not included. Fits Odyssey Group 31 (2150) and AGM Interstate 31 batteries measuring 6 3/4"W X 13"L X 8 7/8"H. Available in brushed satin or bright polished finish as well as a variety of Fusioncoat and anodize colors.

MS374-01M Satin
MS374-01P Polished
MS374-01XX Specify Color

PHONE ORDERS: 1-888-813-1293



Battery Disconnect Mount Kits

Eddie Motorsport's simple fix for what was once a time consuming problemadding a battery switch to your charging system. Made from 3/16" thick aluminum, our Billet Battery Disconnect Switch kits can be easily attached to



the mount posts on our battery boxes. Simply slide the battery switch panel over the side post and secure with the mount's two set screws. Works with posts up to ½". The kits come with a high quality battery switch (specs listed below) and panel (battery box is sold separately). Available in a variety of finishes. Specify when ordering.

Battery Box Mount & Switch 🗥

MS374-07M MS374-07P MS374-07XX Brushed Satin Polished Specify Color

Battery Box Mount & Switch with alternator shut-off 🗥

MS374-08M MS374-08P MS374-08XX **Brushed Satin** Polished Specify Color

Battery Box Mount Panel only (Does not

include switch) 4

MS374-10M **Brushed Satin** MS374-10P Polished MS374-10XX Specify Color



Battery Disconnect Switch Panel Mount

Made from 3/16" thick aluminum, our Billet Battery Disconnect Switch Panel Mount provides an easy method for attaching your switch. The kits come with a high quality battery switch (specs listed to the right) and panel mount. Panel is 4" X 4" with #10 countersunk holes. Available in a variety of finishes. Specify when ordering.

Panel Mount & Standard On/Off Battery Switch 🗥

MS374-05M Brushed Satin MS374-05P Polished MS374-05XX Specify Color

Panel Mount & On/Off Battery Switch with alternator shut-off 🗥

MS374-06M **Brushed Satin** MS374-06P Polished MS374-06XX Specify Color

Panel Mount Only 🗥

(Does not include switch)

MS374-09M Brushed Satin MS374-09P Polished MS374-09XX Specify Color

ORDER ONLINE 24/7 WWW.EDDIEMOTORSPORTS.COM

Battery Disconnect Switches A

For 6-36V systems. Rated @175A continuous (125A for alt cut off switch)/1000A intermittent. Chrome lever & case, brass contacts, and 3/8" battery studs (alt cut off includes 10-32 alternator studs).

MS374-03 **Battery Disconnect**

Switch

MS374-04 **Battery Disconnect**

Switch with alternator

shut-off









Frame Rail Battery Mount

Made from 1/2" aluminum, mount your Eddie Motorsports Billet battery box to a frame rail, firewall or other location. The mounts are tapped 5/16-18 and come with stainless steel fasteners to attach your Eddie Billet Battery Box. The battery mounting is 8" long x 6-1/2" wide and the frame mount leg is 5" long. Gloss black finish.

MS374-52BK

Remote Battery Jumper Boxes 💩

Mount in a remote place to provide access for jumper cables or battery chargers. Open the cover to expose the two battery posts. Available in black or white plastic or with a billet aluminum enclosure. The plastic outlet is 5 3/8"L X 3 3/8"W. The billet outlets measure 6 1/8"L X 4 3/8"W and are available in a variety of custom finishes.

White Plastic MS302-31W MS302-31BK Black Plastic MS600-40 Billet Jumper Box

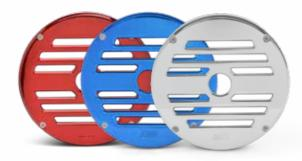
*Specify finish when ordering: M=Brushed Satin P=Bright Polished BA=Gloss Black Anodized BK=Gloss Black CA=Clear Anodized CL=Protective Clear Coat MB=Matte Black B=Bright Blue R=Bright Red W=White PR=Bright Purple CK=Cerakote

Billet Classic Style Speaker Grills

Dress up your speakers with Eddie Motorsport's billet aluminum speaker grills. The grills are available in our Classic style series. The two piece kits come with a billet aluminum mounting ring which is fastened to your door panel or speaker box. The speaker grill is then attached to the ring with four stainless steel fasteners (included). The grills are available in a bright polished finish or in a variety of Fusioncoated or anodized colors. Speaker grills are sold individually.



MS400-30P Polished MS400-30XX Color



6 1/2" Round Speaker Grill 🚲

With tweeter hole MS400-26P Polished MS400-26XX Color

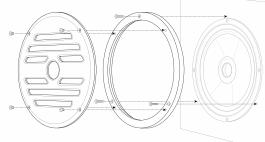


Polished MS400-45P MS400-45XX Color



8" Round Speaker Grill 4

MS400-40P Polished MS400-40XX Color





Speaker Grill Installation

Classic Style Billet Stereo Enclosures 🗥

A great alternative for mounting and protecting your stereo. The covers incorporate a smoked Lexan shield and an o-ring seal for moisture protection. They are held firmly in the closed position with magnets. The enclosures are 4" X 9", recess into a standard 7 7/8" X 2 5/8" stereo cut out, and are held in place with six #10 fasteners. The enclosures are available in a raw machined or bright polished finish or in a variety of Fusioncoat and anodize colors.

> MS400-20M Machined Polished MS400-20P MS400-20 XX



Billet Aluminum Air Cleaners

Eddie Motorsports air cleaners are CNC-machined from billet aluminum and manufactured in the USA. They're available in round or oval designs and different styles to fit your wants and needs. Make your engine compartment worthy of attention.



Small Aluminum Oval Air Cleaners 12" X 8 1/2"

These air cleaners are cast aluminum and come standard with a 2" paper filter element. Washable cotton gauze elements in 2" or 4" height are also available. The air cleaners have a 5 1/8" opening to fit standard four barrel carburetors.

MS215-20	Smooth Top
MS215-21	Ball Milled Top
MS215-21HL	Ball Milled Highlight Top
MS215-23	2" Paper Element
MS215-24	2" WashableElement
MS215-25	4" Washable Element

Medium Billet Aluminum Oval Air Cleaners 15 1/2" X 9"

These air cleaners are fully CNC machined and come standard with a 2" paper filter element. Washable cotton gauze elements in 2" or 4" height are also available. The air cleaners have a 5 1/8" opening to fit standard four barrel carburetors.

MS215-70	Smooth lop
MS215-71	Ball Milled Top
MS215-71HL	Ball Milled Highlight Top
MS215-73	2" Paper Element
MS215-74	2"Washable Element
MS215-75	4"Washable Element



Cast aluminum oval air cleaner with a finned top. 12" long with a 2" paper element. Specify color.


MS215-31XX Finned Oval Air Cleaner



These air cleaners are fully CNC machined and come with a 3" tall American made washable cotton gauze element. They have a 5 1/8" opening to fit standard four barrel carburetors.

MS215-65	Smooth Top
MS215-66	Ball Milled Top
MS215-66HL	Ball Milled Highlight Top
MS215-68	Spoke Design Top





Ball Milled Top Dominator

MS215-96

Diamond Series Air Cleaners

Eddie Motorsports' Diamond series offers a fresh and innovative look for your engine accessories. We use a cross hatch machining process to give the accessories a raised metal diamond appearance. With the Eddie Motorsports Highlight finish, we diamond cut the parts after they have been Fusioncoated.







Round Billet Aluminum Air Cleaners 14"

These air cleaners are fully CNC machined and come with a 3" tall American made washable cotton gauze element. They have a 5 1/8" opening to fit standard four barrel carburetors.

MS215-69 Round Air Cleaner 🛝



Medium Billet Aluminum Oval Air Cleaners 15 1/2" X 9" 🛦

These air cleaners are fully CNC machined and come standard with a 2" paper filter element. Washable cotton gauze elements in 2" or 4" height are also available. The air cleaners have a 5 1/8" opening to fit standard four barrel carburetors.

MS215-72	Oval Air Cleaner
MS215-73	2" Paper Element
MS215-74	2" Washable
	Element
MS215-75	4" Washable
	Flement

Small Aluminum Oval Air Cleaners 12" X 8 1/2"

These air cleaners are cast aluminum and come standard with a 2" paper filter element. Washable cotton gauze elements in 2" or 4" height are also available. The air cleaners have a 5 1/8" opening to fit standard four barrel carburetors.

MS215-22	Oval Air Cleaner
MS215-23	2" Paper Element
MS215-24	2" Washable
	Element
MS215-25	4" Washable
	Flement





Large Oval Billet Aluminum Air Cleaners 17 1/2" X 10"

These are fully CNC machined and come with a 3" tall American made washable cotton gauze element. They are available for standard (5 1/8" opening) or dominator (7 1/4" opening) carburetors.

MS215-93	Oval Air Cleaner
	For Standard Carb
MS215-98	Oval Air Cleaner
	For Dominator Carb



Laser Engraving Call for details.

MS215-102 Custom Laser Engraving Charge

*Specify color when ordering: P=Bright Polished M=Raw Machined BA=Gloss Black Anodized **BK**=Gloss Black **CA**=Clear Anodized **CL**=Protective Clear Coat **MB**=Matte Black **B**=Blue **R**=Red **W**=White

Billet Aluminum Air Cleaner Nuts 🛦

Precision CNC machined from billet aluminum. With ¼-20 threads, the nut is 1 3/8" in diameter. Available in raw machined or bright polished finish and in a variety of Fusioncoat and anodized finishes (specify when ordering).



MS215-50M Machined

MS215-50P Polished

MS215-50XX Color

Billet Aluminum Throttle Cable Brackets

For Universal 33C Cables 💩

These brackets mount to the base of the carburetor. Order cable clamp separately. Available in a variety of finishes. Specify when ordering.

MS142-05 Standard Holley 4150 & 4160 series carburetors MS142-05D Holley Dominator 4500 series carburetors MS142-36174 Stainless steel quick release clamp





MS142-05D

MS142-05

For GM Throttle Cables 🗥

These brackets mount to the base of the carburetor. The kits include the cable mount bracket, return springs and bracket, and installation hardware. Available in blue, black, clear, and red anodize. Specify color when ordering.

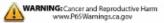
MS142-08 Standard Holley 4150 & 4160 series carburetors MS142-09 Holley Dominator 4500 series carburetors







*Specify color when ordering: **P**=Bright Polished **M**=Raw Machined **BA**=Gloss Black Anodized **BK**=Gloss Black **CA**=Clear Anodized **CL**=Protective Clear Coat **MB**=Matte Black **B**=Blue **R**=Red **W**=White



Billet Aluminum Fuel Vent

Eddie Motorsport's billet aluminum fuel vent is a perfect solution for adapting a late model, non-vented gas cap to your muscle car as required in fuel injected applications (installation requires the gas tank to have a vent outlet). Running a non-vented gas cap also prevents fuel from spilling out of your original cap under hard acceleration. The vent, which can work as a differential breather as well, may reduce or eliminate gas odors that are often the norm with traditionally vented gas caps on muscle cars. Precision CNC machined from 6061-T6 billet aluminum, the vent is 2 ½" wide and 4" tall. The vent is installed above the car's gas tank, usually in the trunk, and allows your gas tank's vapors to travel up into the vent and dissipate through the 30 micron filter element included in the vent kit. The vent can be mounted through the base or against a surface. Connection to the vent



is done through the two 3/8" NPT threaded ports on the bottom. The vent kit includes the billet aluminum vent, two 3/8" NPT bulkhead fittings, 90 degree surface mount bracket and a filter. Connecting hose and fittings are not included. The vent is available in a bright polished or raw machined finish or in a variety of Fusioncoat or anodized colors. Specify finish when ordering.

MS265-60M Machined MS265-60P Polished MS265-60XX Specify Color

Billet Aluminum High Volume Fuel Filter &

These high volume fuel filter heads are precision CNC machined from 6061-T6 aluminum. The heads accept water separating fuel filters with 1"-14 threads and can be purchased with or without a WIX filter. Equipped with four 1/2" NPT inlets/outlets for added plumbing flexibility, the filter heads incorporate two 5/16" mounting holes. The filters offer 14 micron filtration and are rated at 100 GPH making them ideal for high performance use. They are 7" tall and have a drain plug at the bottom. The filter heads are available with a bright polished finish or in a variety of anodized and Fusioncoat finishes

MS260-08KP Filter Kit Polished
MS260-08KXX Filter Kit Specify Finish
MS260-08P Filter Head Only Polished
MS260-08XX Filter Head Only Specify Finish
MS260-09 Fuel Separating Filter Only







Billet Aluminum Gas Tank Vents 🗥

Manufactured from billet aluminum, these vents have an internal baffling screen and a straight 5/8" inlet.

MS238-02P Polished MS238-02XX Specify Color

Stainless Steel Flush Mount Fuel Vents

The latest look in fuel vents, these stainless steel units mount flush. Inlet tubes are 90° and accept 5/8" hose. Can be used with or without the shield.

MS238-03P Polished MS238-03XX Specify Color



PHONE ORDERS: 1-888-813-1293

LS Chevy Coil Covers





Billet Aluminum LS Chevy Coil covers 🗥

A high quality, custom alternative to covering the coils on your Chevy LS-3 engine. Machined from 1/4" billet aluminum, these covers come with stanchions that bolt to your stock GM valve covers. Available in two styles, smooth and ball milled, with or without a cutout for the stock rubber oil fill tube. They are also available in a short version (driver side-1 ½", passenger side -2") for tight LS conversions like Tri Fives. Available in a variety of finishes, specify when ordering. Made in the USA.



Smooth

MS109-01 MS109-05

Standard Short

Smooth w/oil fill cut-out MS109-02 Standard

MS109-06 Short

Ball Milled

Standard

Standard

Highlight

Highlight

Short

Short

MS109-03 MS109-03HL

MS109-07 MS109-07HL

Ball Milled w/oil fill cut-out

MS109-04 Standard MS109-04HL Standard

Highlight MS109-08 Short

MS109-08HL Short Highlight



For the enthusiast who's willing to go the extra distance, these mounts give you an easy installation alternative for cleaning up the look of your engine by relocating your LS coils, Eddie Motorsports manufactures kits to accommodate LS-2,3,7 and 9 coils, LS-1 coils, and Mercury Marine/FAST/AEM /Holley IGN-1A coils. The brackets are sold in a kit with four mounts to accommodate all 8 coils. For a simpler mounting solution, we also offer the coil mounts in kits with auxiliary mounting brackets that allow you to easily group and mount the coils in several configurations. Precision CNC machined from billet aluminum, the coil mounts and brackets are available in a bright polished or raw machined finish as well as a variety of Fusioncoat and anodized colors. Specify finish when ordering. Made in the USA.

Coil Relocation Mount Kit 🚲

MS109-10 LS-2,3,7,9 coils

MS109-12 LS IGN-1A Merc/FAST/AEM/Holley coils

MS109-14 LS-1 coils

Coil Relocation Mount Kit with Auxiliary Mounting Brackets 4

MS109-11 LS-2,3,7,9 coils

MS109-13 LS IGN-1A Merc/FAST/AEM/Holley coils

MS109-15 LS-1 coils

LS Full Coil Covers

Dress-up your LS engine **AND** hide the stock coils with a set of these fabricated aluminum coil covers. Designed to look similar to a Big Block Chevy Valve Cover, the covers mount to the factory coil brackets and come complete with a billet aluminum oil filter extension, screw-in cap and all of the necessary fasteners. Coil covers are 3 5/8" tall x 19 5/8" long, will fit 4.8L, 5.3L, 6.0L and 6.2L LS engines and are available in four custom finishes. NOTE: Trimming of the covers may be necessary in some applications with tight firewall clearance or OEM high mount alternator brackets.





LS Full Coil Covers

MS109-35P MS109-35MB MS109-35BK MS109-35CA MS109-35CL

Bright Polished Finish Matte Black Fusioncoat Finish Gloss Black Fusioncoat Finish Clear Anodized Finish Bright Clear Fusioncoat Finish


2-Piece LS Valve Cover w/Coil Covers

The coil cover features cut-outs for routing the wiring harness and spark plug wires and comes with a classic, finned top. Each 2-Piece LS valve cover set includes a low-profile billet oil fill cap, hardware and spacers for mounting both versions of LS coil bodies, and 12-point dress up hardware and rubber grommets for the coil covers.



2-Piece LS Valve Cover w/Coil Covers

MS108-77P Bright Polished Finish MS108-77MB Matte Black Fusioncoat Finish MS108-77BK Gloss Black Fusioncoat Finish





Cast Aluminum LS Valve Covers

Our newest LS Cover, these cast aluminum pieces offer a custom look at an affordable price. The "taller than stock" covers are 1 ¾ tall. The covers come complete with our contoured style billet aluminum oil fill cap in one cover and stainless steel fasteners. They are available in two styles and a variety of finishes. Requires relocating the coil packs.

Smooth

MS108-50

Specify Finish

Ball Milled

MS108-51 MS108-51HL Specify Finish Highlight Finish



Billet Aluminum LS Valve Covers 🗥

One-piece full billet aluminum valve covers for LS Chevys. Precision CNC machined in the USA from a single piece of premium 6061-T6 aluminum. The "taller than stock" covers are 1 ¾ tall. The covers come complete with our contoured style billet aluminum oil fill cap in one cover and stainless steel fasteners. They are available in two styles and a variety of finishes. Requires relocating the coil packs.

Smooth

MS108-70

Specify Finish

Ball Milled

MS108-71 MS108-71HL Specify Finish Highlight Finish

Billet Aluminum LS Valve Covers

Our one-piece full billet aluminum valve covers for LS Chevys. Precision CNC-machined in the USA from a single piece of premium 6061-T6 aluminum. The "taller than stock" covers are 1 ¾ tall and they come complete with our contoured style billet aluminum oil fill cap in one cover and stainless steel fasteners. The covers are available in two styles, with or without coil mount bosses for LS3 coils. Available in seven custom finishes, specify when ordering.

MS108-73XX Without Coil Mounts

MS108-74XX With Coil Mounts



Aluminum Valve Covers A

These covers include an oil fill hole and screw-in cap in one cover, stainless steel bolts, and gaskets. Available with or without coil mount bosses.

MS108-48 With Coil Mounts Specify Finish MS108-49 Without Coil Mounts Specify Finish

Big Block Chevy Valve Covers



Angle Cut 🗥

Cast aluminum with one oil fill hole and screw-in cap. Will clear most roller rockers and stud girdles. Includes SS fasteners.

MS108-02 Smooth MS108-10 Ball Milled

MS108-10HL Ball Milled Highlight

Finish





Cast Aluminum

Covers have a breather hole on each side and include oil baffle, fasteners, breather and PCV grommets. Short or tall configurations.

MS108-30 Short Smooth Top Tall Smooth Top MS108-31 Short Ball Milled Top MS108-33 MS108-34 Tall Ball Milled Top MS108-33HL Short Ball Milled Top Highlight Finish MS108-34HI Tall Ball Milled Top



Highlight Finish

Custom Laser Engraving

Eddie Motorsports offers custom laser engraving on most of our valve covers with Fusioncoated finish from your artwork. Call for details.

MS108-102 Engraving Charge



Tall Diamond Series 🗥

Cast aluminum with our unique crosshatch machining. Will clear most roller rockers and stud girdles and includes SS fasteners. The covers have one Breather /PCV hole on each side and include an oil baffle, fasteners, and gromments. Specify finish when ordering (Highlight finish pictured).

MS108-32 Big Block Chevy



Fabricated Aluminum 🔈

Available with recessed base mount or top entry fastener location. Top entry cover has one breather hole, base entry has two. Covers come complete with oil baffle, fasteners, breather and PCV grommets.

MS108-35 Top bolt MS108-36 Base mount

Small Block Ford Valve Covers



Small Block Ford Valve Covers

Cast Aluminum Covers have a breather hole on each side and include oil baffle, fasteners, breather and PCV grommets.

MS108-60 Tall smooth top MS108-61 Tall ball milled top



Fabricated Aluminum

Covers have no breather hole and include fasteners.

MS108-65M Plain aluminum MS108-65P Polished MS108-65 XX Color



Small Block Ford Highlight Valve Covers 💩

PHONE ORDERS: 1-888-813-1293

MS108-61HL Tall ball milled top Highlight Finish

*Specify finish when ordering **M**= Machined • **P** = Polished • **XX** = Color • **HL** = Highlight



Billet Aluminum Valve Covers

At Eddie Motorsports, we know that most custom car owners demand the highest quality products, regardless of price. In response to this, we now manufacture a line of Chevrolet one-piece full billet aluminum valve covers. Precision CNC machined in the USA from a single piece of premium 6061-T6 aluminum. Available in a variety of

Small Block Chevy 🗥

MS108-75M MS108-75P MS108-75 XX MS108-76M MS108-76P MS108-76 XX MS108-76HL

Smooth Top Machined Smooth Top Polished Smooth Top Specify Color Ball Milled Top Machined Ball Milled Top Polished Ball Milled Top Specify Color Ball Milled Top Highlight Finish

Small Block Chevy Valve Covers



Cast Aluminum 📤

Covers have a breather hole on each side and include oil baffle, fasteners, breather and PCV grommets.

MS108-15 Short Smooth Top MS108-17 Tall Smooth Top MS108-20 Short Ball Milled Top MS108-24 Tall Ball Milled Top MS108-20HL Short Ball Milled Top Highlight Finish MS108-24HL Tall Ball Milled Top Highlight Finish



Fabricated Aluminum



side and include oil baffle, fasteners, breather and PCV grommets.

MS108-45M Clear Anodized MS108-45P Polished MS108-45 XX Specify Color



MS108-28 Short MS108-29 Tall



Center Bolt (1986 and Newer)

Fabricated AluminumCovers do not have breather holes. Fasteners are included.

ORDER ONLINE 24/7 WWW.EDDIEMOTORSPORTS.COM



Fabricated Aluminum

MS108-44 Specify Finish



Cast Aluminum 💩

MS108-40 Short Smooth Top MS108-41 Tall Smooth Top MS108-42 Short Ball Milled Top Tall Ball Milled Top MS108-43



Cast Aluminum Highlight Finish 💩

MS108-42HL Short Ball Milled Top MS108-43HL Tall Ball Milled Top



IE COVER BREATHE



They are 5" tall and feature a removable top cap for easy oil filling. Installation requires drilling or milling holes in your covers for the breather opening and 1/4" fasteners (not included). Available in a variety of finishes. Specify when ordering. Sold individually. Gaskets included.

MS108-07P Polished MS108-07 XX Color

MS108-07M Raw Finish



Aluminum Push In Breather

Machined from a solid piece of billet aluminum, don't confuse our breathers with die cast imported pieces.

MS108-80P Smooth Top MS108-81P Ball Milled Top MS108-81HI Ball Milled Highlight Top

MS108-83P

MS108-82P

MS108-83HI

w/PCV valve w/PCV valve Ball Milled Highlight Top

Smooth Top Ball Milled Top



Aluminum Diamond Series Push In Breather 🗥

MS108-87P Polished Polished w/PCV Valve MS108-88P MS108-87HL Black Highlight MS108-88HL Black Highlight w/PCV Valve

Valve Cover Grommets

MS108-13 1"ID for Breathers 3/4"ID for PCV Valves MS108-14





These breathers/PCV valves are precision CNCmachined from billet aluminum and are 3 3/8" tall. Models are available for use as a breather or with an integral PCV valve and 3/8" hose connection. The breathers feature a removable top cap for easy oil filling. The mounting area is 3 1/2" long and 1 3/4" wide. Installation requires 1/4" fasteners (not included) and drilling or milling holes in your covers for the breather opening. Available in seven custom finishes, specify when ordering. Sold individually. Gaskets included.

MS108-09XX w/PCV Valve MS108-08XX Breather



Screw in Oil Fill Bung and Cap 🗥

Our new contoured style billet aluminum cap and bung. Can be welded or bolted on valve covers or fluid tanks. The mounting base is 2 1/4" diameter.

Machined MS108-25M Polished MS108-25P MS108-25XX Specify Color

MS108-96 Replacement Cap Only



Valve Cover Hold Downs 🗥

These hold downs are machined from billet aluminum and include 1/4-20 stainless steel studs. They are 2 3/4" tall.

MS108-11 Hold down-each MS108-12 Hold down-four pack



Aluminum PCV valve 🗥

PHONE ORDERS: 1-888-813-1293

MS108-84





Accent Washers

Our dimpled accent washers are a popular dress up addition to fender

and core support bolts. With models that are recessed to accept a button head bolt and AN washer or countersunk to accept a flat head fastener. All of our billet washers are available in raw machined or brightly polished finish or in a variety of Fusioncoat and anodized colors. Specify when ordering. Bolts not included.

Button Head Washers

MS281-50	#10 X 3/4" OD
MS281-51	1/4" X 7/8" OD
MS281-52	5/16" X 1" OD
MS281-53	3/8" X 1 1/8" OD

Countersunk Washers

MS281-75	#10 X 3/4" OD
MS281-76	1/4" X 7/8" OD
MS281-77	5/16" X 1" OD
MS281-78	3/8" X 1 1/8" OD





Billet Aluminum Plain Accent Washers

Machined to the same dimensions as our

dimpled accent washers but with a smooth finish and more economical price. Available in machined or brightly polished finish or in a variety of Fusioncoat and anodized colors. Specify when ordering. Bolts not included.

Button head washers A

	#10 X 3/4" OD	-
MS281-55	1/4" X 7/8" OD	
MS281-56	5/16" X 1" OD	
MS281-57	3/8" X 1 1/8" OD	

Countersunk Washers

MS281-85 #10 X 3/4" OD MS281-86 1/4" X 7/8" OD MS281-87 5/16" X 1" OD MS281-88 3/8" X 1 1/8" OD





We black anodize these washers first and then machine them to accent the dimples.

Button head washers A

MS281-50HL #10 X 3/4" OD MS281-51HL 1/4" X 7/8" OD MS281-52HL 5/16" X 1" OD MS281-53HL 3/8" X 1 1/8" OD

Countersunk Washers

MS281-75HL #10 X 3/4" OD MS281-76HL 1/4" X 7/8" OD MS281-77HL 5/16" X 1" OD MS281-78HL 3/8" X 1 1/8" OD







Billet Aluminum Slimline Washers 🗥

Machined with a smaller outside diameter for those tight places that need attention. Countersunk to accept a flathead fastener. Available in machined or brightly polished finish, black or clear anodized. Specify when ordering. Bolts not included.

MS281-70P #10 X 1/2"OD MS281-71P 1/4" X 3/4" OD MS281-72P 5/16" X 7/8" OD MS281-73P 3/8" X 1" OD



*Specify color when ordering: P=Bright Polished M=Raw Machined BA=Gloss Black Anodized PR=Purple BK=Gloss Black CA=Clear Anodized CL=Protective Clear Coat MB=Matte Black B=Blue R=Red W=White CK=Cerakote HL=Highlight



Billet Aluminum Lightning Washers 🗥

Our machined Lightning washers are the newest addition to our popular line of billet aluminum dress-up washers. Most commonly used for fender and core support bolts, the washers are recessed to accept a socket head cap screw (sold separately). All of our custom billet washers are available in a bright polished or raw machined finish or in a variety of Fusioncoat or anodized colors. Priced per piece. Bolts not included.

MS281-60 #10 X 5/8" OD 1/4" X 3/4" OD MS281-61 5/16" X 1" OD MS281-62 3/8" X 1 1/8" OD MS281-63









We black anodize these washers first and then machine them to highlight the accents. Priced per piece. Bolts not included.

> MS281-60HL #10 X 5/8"OD MS281-61HL 1/4" X 3/4" OD MS281-62HL 5/16" X 1" OD MS281-63HI 3/8" X 1 1/8" OD



Billet Aluminum Plain Socket Cap Washers A

Machined to the same dimensions as our Lightning washers but with a smooth finish. Available in a bright polished or raw machined finish or in a variety of Fusioncoat or anodized colors. Priced per piece. Bolts not included.

#10 X 5/8" OD MS281-65 1/4" X 3/4" OD MS281-66 MS281-67 5/16" X 1" OD MS281-68 3/8" X 1 1/8" OD





Counter Sunk Washers 🗥

Machined from billet aluminum to accept a flat or tapered head fastener. Bolts not included.

PHONE ORDERS: 1-888-813-1293

MS281-13CS 1/4" X 1 1/4" MS281-14CS 5/16" X 1 1/4" 3/8"X 1 1/4" MS281-15CS



Billet Aluminum Fender/Stringer Washers

Our most popular universal washer. Washers are ¼" thick with a 1 ¼" outside diameter. Available in a variety of finishes.

MS281-13 1/4" X 1 1/4" OD 5/16" X 1 1/4" OD MS281-14 MS281-15 3/8" X 1 1/4" OD MS281-19 7/16" X 1 1/4" OD MS281-18 1/2"X 1 1/4"OD

Billet Aluminum Upholstery Washers 🗥

Perfect for fastening seat or door panels. Washers are 1/8" thick with a 1" outside diameter. Available in a variety of finishes.

MS281-16 #10 X 1"OD MS281-21 1/4" X 1" OD

*Specify color when ordering: P=Bright Polished M=Raw Machined BA=Gloss Black Anodized PR=Purple BK=Gloss Black CA=Clear Anodized CL=Protective Clear Coat MB=Matte Black B=Blue R=Red W=White CK=Cerakote HL=Highlight

Sequential LED Taillights

Controlled by an integrated selector switch, these taillights give you the option of having the taillights sequentially flash from inside out, outside in or simultaneous. The lights also include a Brake Attention mode which, when engaged, rapidly flashes the stop light for an instance to gain the attention of motorists following your vehicle. Sold individually.



1973-83 Chevy Truck 🗥

MS300-90RS MS300-90LS

Right Left




1967-72 Chevy Truck 🗥

MS300-40S

Taillight

1965-66 Taillight



1969 Camaro (Non-RS) 💩

Left


Right

MS300-10LS

MS300-10RS

1966-67 Nova 🗥

MS300-36S Taillight (One piece/no back up light)



1954-59 Chevy & GMC Truck 💩

Taillight MS300-48S



MS300-60S 1965-66 MS300-67S 1967-68 MS300-69S 1969



1953-56 Ford Truck 🗥

MS300-42LS

Left MS300-42RS Right



1960-66 Chevy & GMC Fleetside Truck 💩

MS300-47S Taillight



1940-53 Chevy Truck 🗥

MS300-46LS

Left w/license plate light Right

MS300-46RS

LED Lights

OEMs realized the advantages of Light Emitting Diode (L E D) technology years ago and it is now available for your classic car in the form of LED lights. These lights are direct replacement units and offer simple plug-in installation with no drilling, cutting or splicing of wires. The LED's are waterproof and virtually unaffected by shock and vibration. They are rated for 100,000 hours of operation and come with a limited lifetime warranty. All of the lights are sold individually and require the use of an LED flasher (sold separately).



1940-53 Chevy Truck 💩

MS300-46LS Taillight with licence plate light and

sequential operation

MS300-46RS Taillight sequential operation



1955 Chevy Car 🗥

MS300-50 Taillight
MS300-51 Back Up Light
MS300-52A Turn Signal Amber
MS300-52C Turn Signal Clear

1956 Chevy Car 🙅

MS300-55 Taillight
MS300-56 Back Up Light
MS300-57A Turn Signal Amber
MS300-57C Turn Signal Clear

1957 Chevy Car 🗥

MS300-53 Back Up Light
MS300-58 Tailight
MS300-59A Parking Light-Amber
MS300-59C Parking
Light-Clear



1955-57 Chevy Truck 🕮

MS300-28A Parking Light
Amber
MS300-28C Parking Light Clear



1967-72 C-10 Chevy Truck 💩

MS300-30A Parking light 67-68 Amber MS300-30C Parking light 67-68 Clear MS300-21L Parking light 69-70 Amber Left MS300-21R Parking light 69-70 Amber Right MS300-13A Parking light 71-72 Amber MS300-13C Parking light 71-72 Clear MS300-41A Front Marker light 68-72 Amber MS300-41R Rear Marker light 68-72 Red MS300-40 Taillight MS300-40S Taillight with Sequential Operation MS300-44R Back-Up light 67-72 Right MS300-44L Back-Up light

67-72 Left

Cargo / Brake light



MS300-43

1973-80 Chevy Truck 💩

MS300-91A Front Marker light
Amber
MS300-91R Front Marker light Red
MS300-90RS Taillight with
Sequential Operation

MS300-90LS Taillight with Sequential Operation



1967-73 Camaro 🗥

MS300-05 Taillight 1967 MS300-20 Taillight 1967 RS MS300-06 Back-up light 1967 MS300-16 Taillight 1968 Taillight 1968 RS MS300-17 Back-up light 1968 MS300-18 MS300-10L Taillight 1969 Left MS300-10R Tailight 1969 Right 1969 Left Taillight with MS300-10LS Sequential Operation MS300-10RS 1969 Right Taillight with Sequential Operation MS300-29 Back-up light 1969 RS MS300-23L Tailight 1970-73 Left



Tailight 1970-73 Right

1962-69 Nova 🗥

MS300-23R

.,,,,,,,,,,,,,,,,,,,,,,,,,,,,,,,,,,,,,,	
MS300-70	Taillight 1962-64
MS300-71	Backup Light
	1962-64
MS300-25	Taillight 1966-67
MS300-26	Back-Up Light
	1966-67
MS300-36	Taillight 1966-67
	(One piece all red,
	no backup light)
MS300-36S	Taillight 1966-67
	with sequential
	operation (One
	piece all red,no
	backup light)
MS300-27	Taillight 1968-69
	(All red, no backup light)

PHONE ORDERS: 1-888-813-1293



1964-72 Chevelle 💩

Taillight 1964 Left
Taillight 1964 Right
Taillight 1965 Left
Taillight 1965 Right
Taillight 1967 Red
Taillight 1968 Red
Right
Taillight 1968 Red Left
Taillight Board Only
1970 Left
Taillight Board Only
1970 Right
Taillight 1971 SS &
Malibu Left
Taillight 1971 SS &

Malibu Right

Taillight 1972 SS &

MS300-79L Malibu Left

Taillight 1972 SS & MS300-79R

Malibu Right







1965-69 Mustang 🗥

MS300-60	Taillight 1965-66
MS300-60S	Taillight 1965-66
MS300-61	Turn Signal
	1965-66 Amber
MS300-67	Taillight 1967-68
MS300-67S	Taillight 1967-68
MS300-69	Taillight 1969
MS300-69S	Taillight 1969



1968-72 El Camino/Wagon 🗥

1970-72 Right

MS300-34L	Taillight
	1968-69 Left
MS300-34R	Taillight
	1968-69 Right
MS300-19L	Taillight
	1970-72 Left
MS300-19R	Taillight



For proper function, all LED lights require the use of an LED flasher.


(sold separately) MS300-80

two post (most common)

MS300-81 three post



1968 Dodge Charger 🚲 MS300-15 Taillight



Sequential Light Kit 🗥

This recently re-designed add-on module converts any two or three LED taillight assembly to sequential illumination. The kit also provides a brake attention mode which, when engaged, rapidly flashes the stop light for an instance. This kit only works on lights equipped with LEDs!

MS300-11 Sequential Taillight Kit



Eddie Motorsports Shenanigan Tees 🗥

SEMA Shenanigan Mustang tee. A must for any Mustang fan. *Specify size when ordering.

MS101-04 Eddie Motorsports Shenanigan Mens T-shirt MS101-14 Eddie Motorsports Shenanigan Womens T-shirt



Eddie Motorsports 3 Camaros Tees 🔈

This Camaro shirt honors three generations of the most iconic Camaros of all time. *Specify size when ordering. MS101-02 Eddie Motorsports Long Shot Mens T-shirt MS101-12 Eddie Motorsports Long Shot Womens T-shirt



Eddie Motorsports Long Shot Tees 🗥

Represent with our C-10 Long Shot truck graphic. *Specify size when ordering.

MS101-02 Eddie Motorsports Long Shot Mens T-shirt MS101-12 Eddie Motorsports Long Shot Womens T-shirt



Eddie Motorsports Chevelle Tees 🗥

It's Chevelle time with this EM Chevelle tee. *Specify size when ordering.

MS101-07 Eddie Motorsports Chevelle Mens T-shirt MS101-17 Eddie Motorsports Chevelle Womens T-shirt



Eddie Motorsports 3 Belairs Tees 🗥

This Tri-Five tee is perfect for any Belair fan. *Specify size when ordering.

MS101-06 Eddie Motorsports 3 Belairs Mens T-shirt MS101-16 Eddie Motorsports 3 Belairs Womens T-shirt



Eddie Motorsports 3 Chevy Trucks Tees 🗥

Three generations of C-10 trucks graphic. *Specify size when ordering.

MS101-03 Eddie Motorsports 3 Chevy Trucks Mens T-shirt MS101-13 Eddie Motorsports 3 Chevy Trucks Womens T-shirt

*Specify shirt size when ordering: **M**=Medium **L**=Large **XL**=X-Large **2X**=XX-Large **3X**=XXX-Large

Garage Wall Art 💩

Put your favorite hot rod on the wall of your garage or office with our laser-cut metal signs. Manufactured from 16-gauge stainless steel, the signs are approximately 22" long and can be easily hung with your preferred method. Available in Satin, Polished or a variety of Fusioncoated colors. Specify when ordering.







55-56 Chevy

MS282-01XX Specify Finish

66-67 Nova

MS282-11XX Specify Finish

69 Camaro

MS282-07XX Specify Finish







MS282-03XX Specify Finish

MS282-05XX Specify Finish

MS282-13XX Specify Finish

Eddie Motorsports Hats 🗥

OK Eddie Motorsports fans, we've got your style with these high quality snapback hats. Which features a custom stainless steel logo emblem. One size fits most





Snapback -Trucker

MS101-70BK Black

Eddie Motorsports License Plate Frames 🗥

Machined from a solid piece of billet aluminum. With our license plate frames you can add some custom etching for that finishing touch to your ride. Available in a variety of finishes and colors...



MS600-70XX





Custom Etching

Eddie Motorsports is a leading automotive company specializing in the design, manufacturing, and distribution of high-quality aftermarket automotive components and accessories. Established in 2009, the company has grown to become a trusted name in the automotive industry, known for its innovative products and exceptional customer service.

With a passion for cars and a dedication to craftsmanship, Eddie Motorsports is committed to delivering top-notch performance and style upgrades for a wide range of vehicles. The company offers a diverse product lineup that includes precision-engineered billet aluminum parts, engine dress-up kits, steering components, seating options, interior components, and more.

Driven by a team of experienced engineers, designers, and enthusiasts, Eddie Motorsports combines cutting-edge technology with meticulous attention to detail to create products that not only enhance the performance of vehicles but also elevate their aesthetic appeal. Each component is carefully crafted to meet the highest standards of quality and durability, ensuring that customers receive products that are built to last.

In addition to its commitment to superior craftsmanship, Eddie Motorsports places a strong emphasis on customer satisfaction. The company strives to provide an exceptional buying experience, offering personalized support and technical assistance to help customers find the perfect solutions for their automotive needs. Whether it's a classic car restoration project or a modern vehicle upgrade, Eddie Motorsports is dedicated to helping enthusiasts bring their automotive visions to life.

Furthermore, Eddie Motorsports actively engages with the automotive community through participation in industry events, collaborations with other leading brands, and sponsorship of car shows and races. By staying connected to the enthusiast community, the company continuously seeks inspiration and feedback to further improve its products and develop innovative solutions.

With a reputation for excellence, Eddie Motorsports has earned the trust and loyalty of customers around the world. From passionate car enthusiasts to professional builders and racers, the company's products have been installed in countless vehicles, making a lasting impact on the automotive landscape.

Overall, Eddie Motorsports is driven by its mission to provide exceptional automotive components and accessories that blend performance, style, and reliability. Through its unwavering commitment to quality, innovation, and customer satisfaction, the company continues to lead the way in the aftermarket automotive industry, helping car enthusiasts take their vehicles to the next level.



